

# **Tualatin, OR**The National Community Survey

Report of Results 2023

## Report by:





Visit us online! www.polco.us



National Research Center at Polco is a charter member of the AAPOR Transparency Initiative, providing clear disclosure of our sound and ethical survey research practices.

### **About The NCS™**

The National Community Survey™ (The NCS™) report is about the "livability" of Tualatin. A livable community is a place that is not simply habitable, but that is desirable. It is not only where people do live, but where they want to live. The survey was developed by the experts from National Research Center at Polco.


Polco

Great communities are partnerships of the government, private sector, community-based organizations and residents, all geographically connected. The NCS captures residents' opinions considering ten central facets of a community:



POWERED BY POLCO

- EconomyMobility
- Community Design
- Utilities
- Safety
- Natural Environment
- Parks and Recreation
- · Health and Wellness
- · Education, Arts, and Culture
- · Inclusivity and Engagement



The report provides the opinions of a representative sample of 359 residents of the City of Tualatin collected from September 1st, 2023 to November 12th, 2023. The margin of error around any reported percentage is 5.2% for all respondents and the response rate for the 2023 survey was 13%. Survey results were weighted so that the demographic profile of respondents was representative of the demographic profile of adults in Tualatin.





#### How the results are reported

For the most part, the percentages presented in the following tabs represent the "percent positive." Most commonly, the percent positive is the combination of the top two most positive response options (i.e., excellent/good, very safe/somewhat safe, etc.). On many of the questions in the survey respondents may answer "don't know." The proportion of respondents giving this reply is shown in the full set of responses included in the tab "Complete data." However, these responses have been removed from the analyses presented in most of the tabs. In other words, the tables and graphs display the responses from respondents who had an opinion about a specific item.

#### **Comparisons to benchmarks**

NRC's database of comparative resident opinion is comprised of resident perspectives gathered in surveys from over 500 communities whose residents evaluated the same kinds of topics on The National Community Survey. The comparison evaluations are from the most recent survey completed in each community in the last five years. NRC adds the latest results quickly upon survey completion, keeping the benchmark data fresh and relevant. The communities in the database represent a wide geographic and population range. In each tab, Tualatin's results are noted as being "higher" than the benchmark, "lower" than the benchmark, or "similar" to the benchmark, meaning that the average rating given by Tualatin residents is statistically similar to or different (greater or lesser) than the benchmark. Being rated as "higher" or "lower" than the benchmark means that Tualatin's average rating for a particular item was more than 10 points different than the benchmark. If a rating was "much higher" or "much lower," then Tualatin's average rating was more than 20 points different when compared to the benchmark.

The survey was administered after the COVID-19 pandemic, a time of challenge for many local governments. While we provide comparisons to national benchmarks, it is important to note that much of the benchmark data was collected prior to or during the pandemic. This may impact how your City's 2023 ratings compare to other communities' ratings from the past five years.

#### Trends over time

Trend data for Tualatin represent important comparison data and should be examined for improvements or declines. Deviations from stable trends over time represent opportunities for understanding how local policies, programs, or public information may have affected residents' opinions. Changes between survey years have been noted with an arrow and the percent difference. If the difference is greater than 6 percentage points between the 2020 and 2023 surveys, the change is statistically significant.

1. In 2020, The NCS survey was updated to include new and refreshed items. Consequently, some of the trends may be impacted due to wording modifications that could have potentially altered the meaning of the item for the respondent.



#### **Methods**

#### **Selecting survey recipients**

All households within the City of Tualatin were eligible to participate in the survey. A list of all households within the zip codes serving Tualatin was purchased from Polco's mailing vendor, Go-Dog Direct, based on updated listings from the United States Postal Service. Since some of the zip codes that serve the City of Tualatin households may also serve addresses that lie outside of the community, the exact geographic location of each housing unit was compared to community boundaries using the most current municipal boundary file. Addresses located outside of the City of Tualatin boundaries were removed from the list of potential households to survey. Each address identified as being within city boundaries was further identified as being within one of the 3 areas. From that list, addresses were randomly selected as survey recipients, with multi-family housing units (defined as those with a unit number) sampled at a rate of 5:3 compared to single family housing units.

An individual within each household was randomly selected using the "birthday method". The birthday method selects a person within the household by asking the "person who most recently had a birthday" to complete the questionnaire. The underlying assumption in this method is that day of birth has no relationship to the way people respond to surveys. This instruction was contained in the introduction of the survey.

#### **Conducting the survey**

The 2,800 randomly selected households received mailings beginning on September 1st, 2023 and data collection for the survey remained open for 9 weeks. The first mailing was a postcard inviting the household to participate in the survey. The next mailing contained a cover letter with instructions, the survey questionnaire, and a postage-paid return envelope. All mailings included a web link to give residents the opportunity to respond to the survey online, as well as QR codes to further encourage participation. All follow-up mailings asked those who had not completed the survey to do so, and those who had already done so to refrain from completing the survey again.

The survey was available in English and Spanish. All mailings contained paragraphs in both languages instructing participants on how to complete the survey in their preferred language.

About 3% of the 2,800 mailed invitations or surveys were returned because the household address was vacant or the postal service was unable to deliver the survey as addressed. Of the remaining 2,709 households that received the invitations to participate, 359 completed the survey, providing an overall response rate of 13%. Of the 359 responses, 357 were completed in English and 2 were completed in Spanish. The response rate was calculated using AAPOR's response rate #2 for mailed surveys of unnamed persons.

It is customary to describe the precision of estimates made from surveys by a "level of confidence" and accompanying "confidence interval" (or margin of error). A traditional level of confidence, and the one used here, is 95%. The 95% confidence interval can be any size and quantifies the sampling error or imprecision of the survey results because some residents' opinions are relied on to estimate all residents' opinions. The margin of error for the City of Tualatin survey is no greater than plus or minus 5.2 percentage points around any given percent reported for all respondents (359 completed surveys).

In addition to the randomly selected "probability sample" of households, a link to an online open-participation survey was publicized by the City of Tualatin. The open-participation survey was identical to the random sample survey, with two small updates; it asked a question to confirm the respondent was a resident of Tualatin and also a question about where they heard about the survey. The open-participation survey was open to all city residents and became available on October 29th, 2023. The survey remained open for 2 weeks. The data presented in the following tabs exclude the open participation survey data, but a tab at the end provides the complete frequency of responses to questions by the open-participation respondents.

### **Analyzing the data**

Responses from mailed surveys were entered into an electronic dataset using a "key and verify" method, where all responses are entered twice and compared to each other. Any discrepancies were resolved in comparison to the original survey form. Range checks as well as other forms of quality control were also performed. Responses from surveys completed on Polco were downloaded and merged with the mailed survey responses.

The demographics of the survey respondents were compared to those found in the 2020 Census and 2022 American Community Survey estimates for adults in the City of Tualatin. The primary objective of weighting survey data is to make the survey respondents reflective of the larger population of the community. The characteristics used for weighting were age, race, Hispanic origin, housing type, housing tenure, and area. No adjustments were made for design effects. Weights were calculated using an iterative, multiplicative raking model known as the ANES Weighting Algorithm.<sup>3</sup> The results of the weighting scheme for the probability sample are presented in the following table.

NRC aligns demographic labels with those used by the U.S. Census for reporting purposes, when possible. Some categories (e.g., age, race/Hispanic origin, housing type, and length of residency) are combined into smaller subgroups.

		Unweighted	Weighted	Target ⁴
Age	18-34	8%	29%	29%
Age	35-54	32%	40%	40%
	55+	60%	31%	31%
Area	Area 3	22%	35%	35%
	Area 1	23%	26%	26%
	Area 2	55%	39%	39%
Hispanic	Yes, I consider myself to be of Hispanic, Lati	7%	19%	19%
origin	No, not of Hispanic, Latino/a/x, or Spanish or	93%	81%	81%
Housing	Rent	17%	45%	46%
tenure	Own	83%	55%	54%
Housing type	Attached	26%	49%	49%
	Detached	74%	51%	51%
Race &	Not white alone	16%	30%	30%
Hispanic origin	White alone, not Hispanic or Latino	84%	70%	70%
Sex	Man	37%	49%	49%
	Woman	63%	51%	51%
Sex/age	Man 18-34	3%	14%	14%
	Woman 18-34	4%	15%	15%
	Man 35-54	11%	20%	20%
	Woman 35-54	22%	20%	20%
	Man 55+	23%	15%	15%
	Woman 55+	37%	16%	16%

The survey datasets were analyzed using all or some of a combination of the Statistical Package for the Social Sciences (SPSS), R, Python and Tableau. For the most part, the percentages presented in the reports represent the "percent positive." The percent positive is the combination of the top two most positive response options (i.e., excellent/good, very safe/somewhat safe, essential/very important, etc.), or, in the case of resident behaviors/participation, the percent positive represents the proportion of respondents indicating "yes" or participating in an activity at least once a month.

On many of the questions in the survey respondents may answer "don't know." The proportion of respondents giving this reply is shown in the full set of responses included in the tab "Complete data". However, these responses have been removed from the analyses presented in the reports. In other words, the tables and graphs display the responses from respondents who had an opinion about a specific item.

#### Contact

The City of Tualatin funded this research. Please contact Megan George of the City of Tualatin at mgeorge@tualatin.gov if you have any questions about the survey.

#### **Study Limitations**

All public opinion research is subject to unmeasured error. While the methodologies employed for this survey were designed to minimize this error as much as possible, these other sources of potential error should be acknowledged, and can include non-response error, coverage error, recall bias and social desirability bias. Non-response error arises when those who were selected to participate in the survey did not do so, and may have different opinions or experiences that survey responders. For general resident surveys, where the results are meant to be generalized to the entire adult population living in households, the mailing lists based on the Delivery Sequence File from the United States Post Office may exclude certain types of housing units, such as those in multi-family buildings where mail is addressed to a named resident at the address rather than to a specific unit or where residents only receive their mail at a post office box and the geographic location of a residence cannot be determined, there may be a coverage error, although for most locations, this is minimal. Respondents may not perfectly remember their experiences in the past year (such as participation in social or civic events), and for some survey items they may answer in ways they think cast their responses in a more favorable light (recall bias and social desirability bias).

#### **Survey Validity**

See the Polco Knowledge Base article on survey validity at https://info.polco.us/knowledge/statistical-vali

- 2. See AAPOR's Standard Definitions for more information at https://aapor.org/standards-and-ethics/standard-definitions/
- 3. Pasek, J. (2014). ANES Weighting Algorithm. Retrieved from https://surveyinsights.org/wp-content/uploads/2014/07/Full-anesrake-paper.pdf
- 4. Targets come from the 2020 Census and 2022 American Community Survey

# **Key Findings**

#### Tualatin residents feel safe and experience a high quality of life.

Overall, residents gave positive ratings to many measures of the quality of life in Tualatin. Around 9 in 10 favorably evaluated Tualatin as a place to live, their neighborhood as a place to live, and their overall quality of life. A similar percentage provided excellent or good scores to Tualatin as a place to raise children. Additionally, most residents positively evaluated Tualatin's overall image and reputation (80% excellent or good) and the sense of community within the city (60%). Finally, around 8 in 10 respondents reported that they planned to remain in Tualatin for the next five years, while 9 in 10 said they would recommend living in Tualatin to others.

These relatively strong results for quality-of-life measures are likely correlated with the positive ratings provided for safety topics within Tualatin. Over 9 in 10 residents reported feeling very or somewhat safe in their neighborhood during the day and in the city's downtown/commercial areas during the day. Eighty percent felt safe from property crime, and 91% said the same about violent crime. Many safety-related services also received favorable marks, including fire services (90% excellent or good), ambulance or emergency medical services (87%), police services (84%), and crime prevention (82%). While results in this facet were largely positive and on par with national averages, 90% of residents considered safety an essential or very important issue for the Tualatin community to focus on in the coming two years, indicating a need for continued attention in this area.

# Alternative forms of transportation are a community strength for Tualatin, with high rates of usage reported by residents.

When asked about aspects of the community that the City should focus on, 8 in 10 residents prioritized the overall quality of the transportation system as essential or very important. Many measures of mobility within Tualatin received scores higher than national comparison communities, including street cleaning (87% excellent or good), street lighting (80%), sidewalk maintenance (79%), and street repair (68%). Evaluations of the ease of public parking in Tualatin exceeded the national average, as well as the City's previous survey iteration, earning positive marks from three-quarters of respondents this year. Bus or transit services also received a score above the national benchmark (57%). In addition, usage rates for alternative modes of transportation increased over the past 3 years. At least three-quarters of Tualatin residents stated that they had walked or biked instead of driving within the past 12 months, while 55% reported having carpooled with others over that same time period. Finally, around one-third of respondents reported that they had used public transportation instead of driving over the last year. Each of these results were higher than national averages and were statistically significant increases from the 2020 report.

#### Results indicate a growing concern about affordability and Tualatin's local economy.

Residents offered relatively high ratings of importance (85% essential or very important) to Tualatin's overall economic health when asked to assess priorities for the coming two years. Although all evaluations related to the local economy were similar to national averages, several survey items declined since 2020, suggesting an opportunity for renewed focus in this area. Approximately 7 in 10 residents positively rated the quality of the city's overall economic health and the overall quality of business and service establishments in Tualatin, both of which trended downward from prior results. While 6 in 10 provided excellent or good scores to shopping opportunities within the city, holding steady from 2020, ratings for the variety of business and service establishments (49%) experienced a nearly 15% drop. Assessments of the economic development in Tualatin also decreased by 10% since the previous survey, with around 6 in 10 respondents providing excellent or good reviews this year. Similarly, employment opportunities within the city (54%) and the vibrancy of Tualatin's downtown/commercial area (36%) each saw statistically significant declines from 2020.

In addition, results indicated some concern about residents' own personal economic outlook and the affordability of resources within the city. When asked what impact the economy would likely have on their family income in the next six months, only 21% anticipated that it would be very or somewhat positive. The cost of living in Tualatin and the availability of affordable quality housing both received positive marks from around 3 in 10 respondents. Other measures of affordability also showed increased signs of strain, with particularly significant declines in the availability of affordable quality food (from 70% to 51% excellent or good), availability of affordable quality health care (from 80% to 63%), and the availability of affordable quality mental health care (from 56% to 47%).

### **Facets of livability**



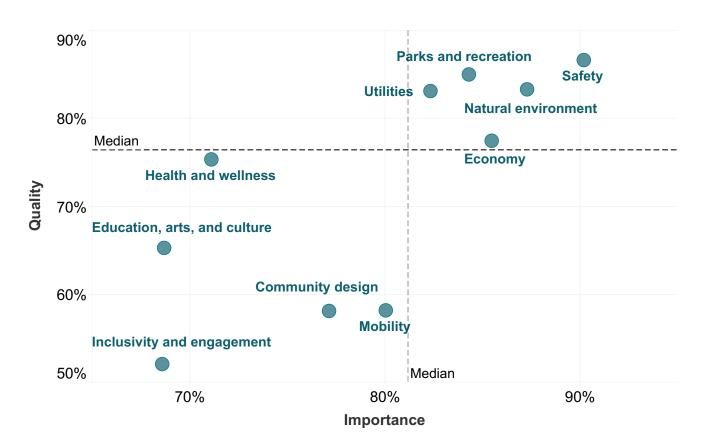
Every jurisdiction must balance limited resources while meeting resident needs and striving to optimize community livability. To this end, it is helpful to know what aspects of the community are most important to residents and which they perceive as being of higher or lower quality. It is especially helpful to know when a facet of livability is considered of high importance but rated as lower quality, as this should be a top priority to address.

#### **Quality-Importance Matrix**

To help guide City staff and officials with decisions on future resource allocation, resident ratings of the *importance* of facets were compared to their ratings of the *quality* of these facets. To identify the services perceived by residents to have relatively lower quality at the same time as relatively higher importance, all facets were ranked from highest perceived quality to lowest perceived quality and from highest perceived importance to lowest perceived importance. Some facets were in the top half of both lists (higher quality and higher importance); some were in the top half of one list but the bottom half of the other (higher quality and lower importance or lower quality and higher importance); and some facets were in the bottom half of both lists.

Facets receiving quality ratings of excellent or good by 76% or more of respondents were considered of "higher quality" and those with ratings lower than 76% were considered to be of "lower quality." Services were classified as "more important" if they were rated as essential or very important by 81% or more of respondents. Services were rated as "less important" if they received a rating of less than 81%. This classification uses the median ratings for quality and importance to divide the services in half.

The quadrants in the figure below show which community facets were given higher or lower importance ratings (right-left) and which had higher or lower quality ratings (up-down). Facets of livability falling closer to a diagonal line from the lower left to the upper right are those where performance ratings are more commensurate with resident priorities. Facets scoring closest to the lower right hand corner of the matrix (higher in importance and lower in quality) are those that may warrant further investigation to see if changes to their delivery are necessary to improve their performance. This is the key part of this chart on which to focus. Facets falling in the top left hand corner of the chart (lower in importance but higher in quality) are areas where performance may outscore resident priorities, and may be a consideration for lower resource allocation.



#### **Quality and Importance by the Numbers**

The charts below show the proportion of residents who rated the community facets positively for quality and the priority (importance) placed on each. Also displayed is whether local ratings were lower, similar, or higher than communities across the country (the national benchmark).

# Please rate each of the following characteristics as they relate to Tualatin as a whole. (% excellent or good)

2017	2019	2021	2023
	83%•		77% Similar vs. benchmark
	60%		58% Similar
	61%		58% Similar
	85%•		● 85% Higher
	86%		● 87% Similar
	91% <sup>•</sup>		■83% Similar
	89%		■83% Similar
	81%•		75% Similar
	61%		65% Similar
	62%		52% Similar
	2017	83% 6 60% 6 61% 85% 86% 91% 9 89% 6 81% 6	2017 2019 2021 83% 60% 61% 85% 86% 91% 61% 61% 61% 61% 62%

# Please rate how important, if at all, you think it is for the Tualatin community to focus on each of the following in the coming two years. (% essential or very important)

	2017	2019	2021	2023
Overall economic health		91% <del>*</del>		●85% Similar
Overall quality of the transportation system		85%←		■● 80% Similar
Overall design or layout of residential and commercial areas		75% <del>-</del>		
Overall quality of the utility infrastructure		83%•		● 84% Similar
Overall feeling of safety		89%		90% Similar
Overall quality of natural environment		87%•-		● 87% Similar
Overall quality of parks and recreation opportunities		83%•-		● 82% Similar
Overall health and wellness opportunities		76%←		71% Similar
Overall opportunities for education, culture, and the arts		69% <b>←</b>		69% Similar
Residents' connection and engagement with their community		64%━		69% Similar

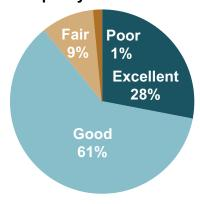
<sup>5.</sup> Comparison to the national benchmark is shown. If no comparison is available, this is left blank.

### Polco

#### The overall quality of life in Tualatin, 2023

# **Quality of Life**

Measuring community livability starts with assessing the quality of life of those who live there, and ensuring that the community is attractive, accessible, and welcoming to all.



### Please rate each of the following aspects of quality of life in Tualatin.

(% excellent or good)



### Please indicate how likely or unlikely you are to do each of the following.

(% very or somewhat likely)

	2017	2019	2021	2023
Recommend living in Tualatin to someone who asks		92% <sup>•</sup>		●89% Similar
Remain in Tualatin for the next five years		82%		79% Similar

#### Please rate each of the following in the Tualatin community.

	2017	2019	2021	2023
Overall image or reputation		81% <b>~</b>		■● 80% Similar

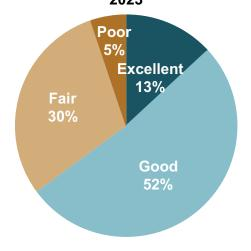
<sup>6.</sup> Comparison to the national benchmark is shown. If no comparison is available, this is left blank.

# Polco

# Overall confidence in Tualatin government, 2023

#### Governance

Strong local governments produce results that meet the needs of residents while making the best use of available resources, and are responsive to the present and future needs of the community as a whole.



#### Please rate the quality of each of the following services in Tualatin.

(% excellent or good)

	2017	2019	2021	2023
Dublic information consists		78%●		76% Similar
Public information services				vs. benchmark <sup>7</sup>
		87% <sup>•</sup>		● 85% Similar
Overall customer service by Tualatin employees				

### Please rate the following categories of Tualatin government performance.

	2017	2019	2021	2023
The value of services for the taxes paid to Tualatin		65%←		67% Similar
The overall direction that Tualatin is taking		71%⊷		72% Higher
The job Tualatin government does at welcoming resident involvement		69%⊷		63% Similar
Overall confidence in Tualatin government		66%←		65% Similar
Generally acting in the best interest of the community	,	72%⊷		72% Similar

Being honest	77%•	——●78% Higher
Being open and transparent to the public	71%•	72% Similar
Informing residents about issues facing the community	69%•	64% Similar
Treating all residents fairly	77% <del>-</del>	——●81% Higher
Treating residents with respect	82%•	●85% Higher

# Overall, how would you rate the quality of the services provided by each of the following? (% excellent or good)

	2017	2019	2021	2023
The Federal Government		37%•-		● 41% Similar

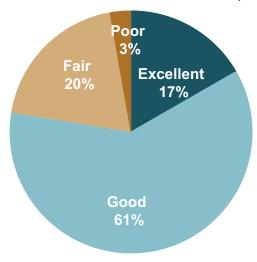
<sup>7.</sup> Comparison to the national benchmark is shown. If no comparison is available, this is left blank.





# **Economy**

Local governments work together with private and nonprofit businesses, and with the community at large, to foster sustainable growth, create jobs, and promote a thriving local economy.



Please rate each of the following characteristics as they relate to Tualatin as a whole.

(% excellent or good)



Please rate each of the following aspects of quality of life in Tualatin.

(% excellent or good)



Please rate the quality of each of the following services in Tualatin.



### Please rate each of the following in the Tualatin community.

(% excellent or good)

	2017	2019	2021	2023
Overall quality of business and service establishments		83% <del>*</del>		72% Similar
Variety of business and service establishments		63%€		49% Similar
Vibrancy of downtown/commercial area		44% <del>-</del>		36% Similar
Employment opportunities		60%╾		54% Similar
Shopping opportunities		65%€		60% Similar
Cost of living		40% <b>←</b>		36% Similar

# What impact, if any, do you think the economy will have on your family income in the next 6 months? Do you think the impact will be:

(% very or somewhat positive)



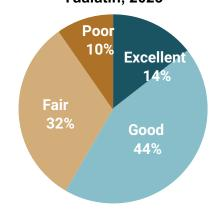
8. Comparison to the national benchmark is shown. If no comparison is available, this is left blank.



# Overall quality of the transportation system in Tualatin, 2023

# **Mobility**

The ease with which residents can move about their communities, whether for commuting, leisure, or recreation, plays a major role in the quality of life for all who live, work, and play in the community.



Please rate each of the following characteristics as they relate to Tualatin as a whole.

(% excellent or good)

	2017	2019	2021	2023
Overall quality of the transportation system		60% <sup>•</sup>		● 58% Similar vs. benchmark®

#### Please also rate each of the following in the Tualatin community.

(% excellent or good)	2017	2019	2021	2023
Traffic flow on major streets		30%•		27% Lower
Ease of public parking		63%•		──── 76% Higher
Ease of travel by car		56%•		62% Similar
Ease of travel by public transportation		43%●		44% Similar
Ease of travel by bicycle		61%●		58% Similar
Ease of walking		80% <sup>•</sup>		→ 73% Similar

# Please indicate whether or not you have done each of the following in the last 12 months. (% yes)

	2017	2019	2021	2023
Used public transportation instead of driving		24%•		31% Higher
Carpooled with other adults or children instead of driving alone		44%•		55% Higher
Walked or biked instead of driving		63%∙		→ 77% Higher
Please rate the quality of each of the following (% excellent or good)	services in T	ualatin. 2019	2021	2023
Traffic enforcement		69%•		72%
				Similar
Traffic signal timing		47%•		55%
Traffic signal timing Street repair		47%• 66%•		

Snow removal

69%•———• **79%**Higher

**78%←** 

68%

**80%** 

Higher

57%

Similar

Sidewalk maintenance

Bus or transit services

Street lighting

61% 57% Higher

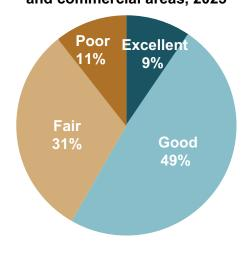
<sup>9.</sup> Comparison to the national benchmark is shown. If no comparison is available, this is left blank.



# Overall design or layout of Tualatin's residential and commercial areas, 2023

## **Community Design**

A well-designed community enhances the quality of life for its residents by encouraging smart land use and zoning, ensuring that affordable housing is accessible to all, and providing access to parks and other green spaces.



Please rate each of the following characteristics as they relate to Tualatin as a whole. (% excellent or good)



## Please rate each of the following aspects of quality of life in Tualatin.



# Please also rate each of the following in the Tualatin community. (% excellent or good)

2017 2019 2021 2023

Well-planned residential growth

52%

45%
Similar

Well-designed neighborhoods

Preservation of the historical or cultural character of the community	75%•	69% Similar
Public places where people want to spend time	63%●	68% Similar
Variety of housing options	53%◆	50% Similar
Availability of affordable quality housing	31%•	25% Similar
Overall quality of new development	58%●──	47% Similar
Overall appearance	81% <del>•</del>	●77% Similar

# Please rate the quality of each of the following services in Tualatin.

	2017	2019	2021	2023
Land use, planning and zoning		56% <b>-</b> -		47% Similar
Code enforcement		59%←		● 59% Similar

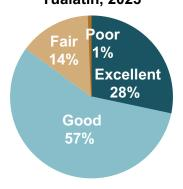
<sup>10.</sup> Comparison to the national benchmark is shown. If no comparison is available, this is left blank.

# Polco

# Overall quality of the utility infrastructure in Tualatin, 2023

### **Utilities**

Services such as water, gas, electricity, and internet access play a vital role in ensuring the physical and economic health and well-being of the communities they serve.



Please rate each of the following characteristics as they relate to Tualatin as a whole. (% excellent or good)

	2017	2019	2021	2023
Overall quality of the utility infrastructure		● 85% Higher		
				vs benchmark <sup>11</sup>

#### Please rate the quality of each of the following services in Tualatin.

	2017	2019	2021	2023
Affordable high-speed internet access		62%●		65% Similar
Garbage collection		89%•		● 90% Similar
Drinking water		88%●		● 93% Higher
Sewer services		91%•		93% Higher
Storm water management		87%•		● 90% Higher
Power (electric and/or gas) utility		89%•		● 87% Similar
Utility billing		81%•		78% Similar

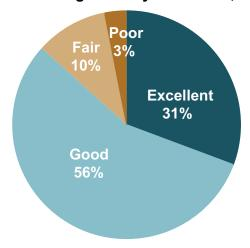
<sup>11.</sup> Comparison to the national benchmark is shown. If no comparison is available, this is left blank.

### Overall feeling of safety in Tualatin, 2023



# **Safety**

Public safety is often the most important task facing local governments. All residents should feel safe and secure in their neighborhoods and in the greater community, and providing robust safety-related services is essential to residents' quality of life.



Please rate each of the following characteristics as they relate to Tualatin as a whole. (% excellent or good)



#### Please rate how safe or unsafe you feel:

(% very or somewhat safe)

	2017	2019	2021	2023
In your neighborhood during the day		97% <b>°</b>		● 94% Similar
In Tualatin's downtown/commercial area during the day		95% <b>•</b>		92% Similar
From property crime		83%•		80% Similar
From violent crime		90%•		●91% Similar
From fire, flood, or other natural disaster		84%•		■● 86% Similar

### Please rate the quality of each of the following services in Tualatin.

2017	2019	2021	2023
	87%◆		84% Similar
	83%•		82% Similar
	83%•		74% Similar
	94% <sup>•</sup>		● 87% Similar
	94% <sup>•</sup>		● 90% Similar
	82%•		75% Similar
	71%•		73% Similar
	2017	87%•  83%•  94%•  82%•	2017 2019 2021 87%  83%  94%  94%  71%

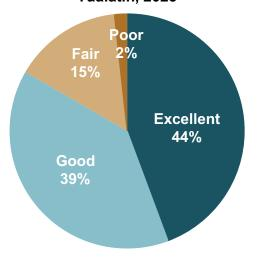
<sup>12.</sup> Comparison to the national benchmark is shown. If no comparison is available, this is left blank.



# Overall quality of natural environment in Tualatin, 2023

### **Natural Environment**

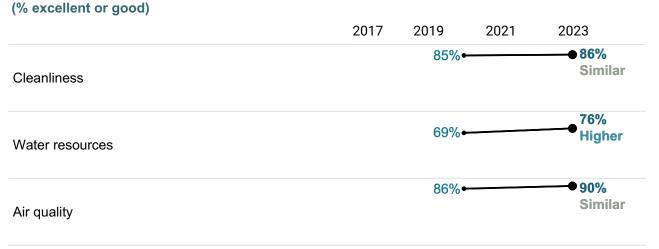
The natural environment plays a vital role in the health and well-being of residents. The natural spaces in which residents live and experience their communities has a direct and profound effect on quality of life.



Please rate each of the following characteristics as they relate to Tualatin as a whole. (% excellent or good)



# Please also rate each of the following in the Tualatin community.



### Please rate the quality of each of the following services in Tualatin.

	2017	2019	2021	2023
Preservation of natural areas		78%⊷		73% Similar
Tualatin open space		75%←		72% Similar
Recycling		79% <del>-</del>		• 84% Higher
Yard waste pick-up		87% <del>*</del>		● 84% Higher

<sup>13.</sup> Comparison to the national benchmark is shown. If no comparison is available, this is left blank.

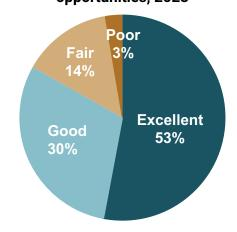


# Overall quality of parks and recreation opportunities, 2023

#### **Parks and Recreation**

"There are no communities that pride themselves on their quality of life, promote themselves as a desirable location for businesses to relocate, or maintain that they are environmental stewards of their natural resources, without such communities having a robust, active system of parks and recreation programs for public use and enjoyment."

- National Recreation and Park Association



Please rate each of the following characteristics as they relate to Tualatin as a whole. (% excellent or good)



# Please also rate each of the following in the Tualatin community. (% excellent or good)

	2017	2019	2021	2023
Availability of paths and walking trails		82% <sup>•</sup>		●83% Higher
itness opportunities		82% <b>•</b>		● 80% Similar
Recreational opportunities		72%•		71% Similar

### Please rate the quality of each of the following services in Tualatin.

88%	● 86% Similar
73%-	72% Similar
67%-	73% Similar

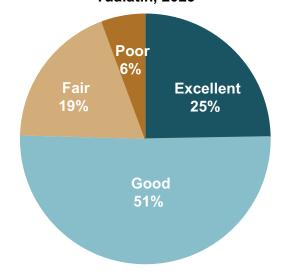
<sup>14.</sup> Comparison to the national benchmark is shown. If no comparison is available, this is left blank.

# Overall health and wellness opportunities in Tualatin, 2023



### **Health and Wellness**

The characteristics of and amenities available in the communities in which people live has a direct impact on the health and wellness of residents, and thus, on their quality of life overall.



Please rate each of the following characteristics as they relate to Tualatin as a whole. (% excellent or good)



# Please also rate each of the following in the Tualatin community. (% excellent or good)

	2017	2019	2021	2023
Availability of affordable quality food		70%•		51% Similar
Availability of affordable quality health care		80% <sup>•</sup>		63% Similar
Availability of preventive health services		80% <sup>•</sup>		68% Similar
Availability of affordable quality mental health care		56%•		47% Similar

#### Please rate the quality of each of the following services in Tualatin.



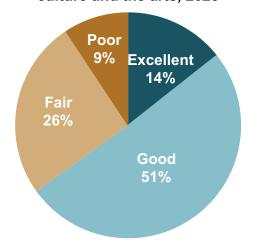
<sup>15.</sup> Comparison to the national benchmark is shown. If no comparison is available, this is left blank.



# Overall opportunities for education, culture and the arts, 2023

### **Education, Arts, and Culture**

Participation in the arts, in educational opportunities, and in cultural activities is linked to increased civic engagement, greater social tolerance, and enhanced enjoyment of the local community.



Please rate each of the following characteristics as they relate to Tualatin as a whole. (% excellent or good)

2017 2019 2021 2023

61%

Overall opportunities for education, culture, and the arts

vs. benchmark<sup>16</sup>

## $\label{eq:please} \textbf{Please also rate each of the following in the Tualatin community}.$

	2017	2019	2021	2023
Opportunities to attend cultural/arts/music activities		54%←		52% Similar
Community support for the arts		62%←		61% Similar
Availability of affordable quality childcare/preschool		62% <b>-</b> -		50% Similar
K-12 education		82% <del>*</del>		72% Similar
Adult educational opportunities		56%←		45% Similar
Opportunities to attend special events and festivals		66% <del>-</del>		59% Similar

### Please rate the quality of each of the following services in Tualatin.

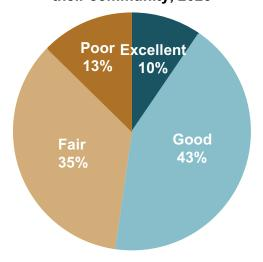


<sup>10.</sup> Comparison to the national benchmark is shown. If no comparison is available, this is left blank.

# Residents' connection and engagement with their community, 2023

# **Inclusivity and Engagement**

Inclusivity refers to a cultural and environmental feeling of belonging; residents who feel invited to participate within their communities feel more included, involved, and engaged than those who do not.



Please rate each of the following characteristics as they relate to Tualatin as a whole. (% excellent or good)



# Please rate each of the following aspects of quality of life in Tualatin. (% excellent or good)

2017 2019 2021 2023 90%-**●92%** Similar Tualatin as a place to raise children **71%**← 62% Tualatin as a place to retire Similar 60% 68% --Sense of community Similar

# Please rate the job you feel the Tualatin community does at each of the following.

(% excellent or good)

	2017	2019	2021	2023		
Making all residents feel welcome	78% <del></del>			● 77% Similar		
Attracting people from diverse backgrounds		58%∙		60% Similar		
Valuing/respecting residents from diverse backgrounds		70%•		● 70% Similar		
Taking care of vulnerable residents		69%•		57% Similar		

# $\label{eq:please} \textbf{Please also rate each of the following in the Tualatin community}.$

(No ensemble of good)	2017	2019	2021	2023
Sense of civic/community pride		63%•		58% Similar
Neighborliness of residents		66%•		62% Similar
Opportunities to participate in social events and activities		63%•		59% Similar
Opportunities to volunteer		70%•		63% Similar
Opportunities to participate in community matters		70%•		——● 64% Similar
Openness and acceptance of the community toward people of diverse backgrounds		62%•		─────────────────────────────────────

<sup>17.</sup> Comparison to the national benchmark is shown. If no comparison is available, this is left blank.

# **Residents' Participation Levels**



# Please indicate whether or not you have done each of the following in the last 12 months. (% yes)



#### In general, how many times do you:

(% a few times a week or more)

	2017	2019	2021	2023
Access the internet from your home	94%•			94% Similar
Access the internet from your cell phone		93%•		● 94% Similar
Visit social media sites		76%•		75% Similar
Use or check email		96%•		97% Similar
Share your opinions online		30%•		28% Similar
Shop online		51% <b>•</b>		59% Similar

<sup>18.</sup> Comparison to the national benchmark is shown. If no comparison is available, this is left blank.

### **Custom Questions**

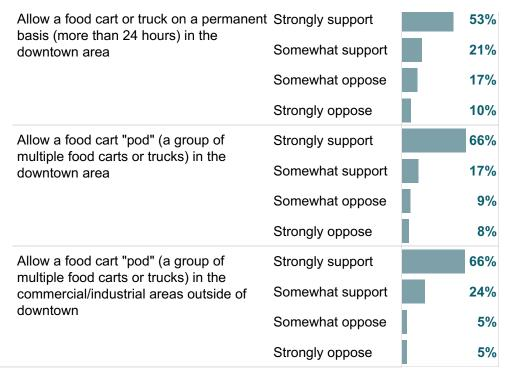


Below are the complete set of responses to each custom question on the survey. By default, "don't know" responses are excluded, but may be added to the table using the response filter below.

Include "don't know" No

Please indicate how much of a source, if at all, you consider each of the following to be for obtaining information about the City of Tualatin government and its activities, events, and services.    Local media outlets (Tualatin Times, Tualatin Life, local television stations)				
consider each of the following to be for obtaining information about the City of Tualatin government and its activities, events, and services.    Local media outlets (Tualatin Times, Tualatin Life, local television stations)	of a source, if at all, you consider each of the following to be for obtaining information about the City of Tualatin government and its activities, events, and	City website (www.tualatinoregon.gov)	Major source	65%
obtaining information about the City of Tualatin government and its activities, events, and services.    Local media outlets (Tualatin Times, Tualatin Life, local television stations)   Major source			Minor source	29%
Gity e-newsletter Tualatin Today    City e-newsletter Tualatin Today   Major source   Minor sour			Not a source	7%
Allow a food cart or truck on temporary to which you would support or oppose the following changes to Tualatin's code regarding the operation of mobile food units (e.g., food			Major source	52%
City e-newsletter Tualatin Today  Major source  Minor source  Alking with City officials  Talking with City officials  Major source  Minor source  Alking with City officials  Major source  Minor source  Minor source  Minor source  Minor source  Toty Council or other public meetings  Major source  Minor source  Source  Minor source  Mino		rualatiii Elie, local television stations)	Minor source	40%
Minor source 26%  Talking with City officials Major source 22%  Minor source 32%  Minor source 32%  Not a source 46%  City Council or other public meetings Major source 27%  Minor source 37%  Not a source 30%  Not a source 30%  Not a source 30%  Not a source 32%  Minor source 30%  Not a source 32%  Somewhat support 50 roppose the following 60%  City communications via social media (Facebook, Twitter, Nextdoor, etc.)  Major source 30%  Major source 30%  Strongly support 50%  Somewhat support 50%  Somewhat support 50%  Somewhat oppose 7%  Strongly support 50%  Somewhat oppose 7%  Strongly support 50%  Somewhat oppose 7%			Not a source	8%
Talking with City officials  Major source 22%  Minor source 32%  Not a source 46%  City Council or other public meetings Major source 37%  Minor source 37%  Not a source 32%  Word-of-mouth Major source 32%  Word-of-mouth Major source 32%  Not a source 32%  Somewhat support 50mewhat support 50mewhat oppose 7%  Somewhat oppose 7%  Strongly support 50mewhat support 50mewhat oppose 7%  Somewhat oppose 7%		City e-newsletter Tualatin Today	Major source	33%
Talking with City officials  Major source  Minor source  Not a source  Allow a food cart or truck on temporary to which you would support or oppose the following changes to Tualatin's code regarding the operation of mobile food units (e.g., food  Minor source  Major source  Minor source  Minor source  Minor source  Strongly support  Somewhat support  Somewhat support  Somewhat oppose  7%  Strongly capages			Minor source	41%
Minor source 32% Not a source 46%  City Council or other public meetings Major source 27% Minor source 37% Not a source 37% Not a source 37%  City communications via social media (Facebook, Twitter, Nextdoor, etc.) Minor source 39% Not a source 32% More source 32% More source 32% More source 32% Minor source 32% Minor source 32% More source 32% Minor source 32% More source 32% Mo			Not a source	26%
City Council or other public meetings  Major source 27% Minor source 37% Not a source 37% Not a source 37% Not a source 37% Not a source 37% Major source 30% Minor source 39% Not a source 32% Word-of-mouth Major source 32% Word-of-mouth Major source 32% Minor source 32% Not a source 32% Not a source 32% Not a source 32% Strongly support 50mewhat support 60mewhat support 60mewha		Talking with City officials	Major source	22%
City Council or other public meetings  Major source  Minor source  37%  Not a source  37%  City communications via social media (Facebook, Twitter, Nextdoor, etc.)  Major source  Minor source  39%  Not a source  32%  Word-of-mouth  Major source  32%  Minor source  32%  Not a source  32%  Minor source  32%  Not a source  32%  Minor source  32%  Minor source  32%  Strongly support  50mewhat support			Minor source	32%
Minor source Not a source 37% City communications via social media (Facebook, Twitter, Nextdoor, etc.) Minor source Not a source 39% Not a source 32% Word-of-mouth Major source 33% Minor source 32% Minor source 32% Minor source 32% Not a source 32% Not a source 32% Strongly support 5 Somewhat support 5 Somewhat support 5 Somewhat support 5 Somewhat oppose 7% Minor source 32% Strongly support 5 Somewhat support 5 Somewhat support 5 Somewhat oppose 7%			Not a source	46%
City communications via social media (Facebook, Twitter, Nextdoor, etc.)  Major source 30% Minor source 32% Word-of-mouth Major source 33% Minor source 33% Minor source 46% Not a source 21%  Please indicate the extent to which you would support to which you would support basis (less than 24 hours) in the or oppose the following changes to Tualatin's code regarding the operation of mobile food units (e.g., food  Not a source 32% Strongly support Somewhat support Somewhat oppose 7% Strongly appose		City Council or other public meetings	Major source	27%
City communications via social media (Facebook, Twitter, Nextdoor, etc.)  Minor source 39% Not a source 32% Word-of-mouth Major source 33% Minor source 346% Not a source 21%  Please indicate the extent to which you would support to which you would support or oppose the following changes to Tualatin's code regarding the operation of mobile food units (e.g., food  City communications via social media (Facebook, Twitter, Nextdoor, etc.)  Minor source 33% Major source 33% Strongly support Somewhat support Somewhat support Somewhat oppose 7%			Minor source	37%
(Facebook, Twitter, Nextdoor, etc.)  Minor source  Not a source  Word-of-mouth  Major source  Minor source  46%  Not a source  Not a source  21%  Please indicate the extent to which you would support to which you would support or oppose the following changes to Tualatin's code regarding the operation of mobile food units (e.g., food  (Facebook, Twitter, Nextdoor, etc.)  Minor source  33%  Minor source  Strongly support  52%  Somewhat support  24%  Somewhat oppose  7%  Strongly appose			Not a source	37%
Minor source  Not a source  Word-of-mouth  Major source  Minor source  Minor source  Minor source  46%  Not a source  21%  Please indicate the extent to which you would support to which you would support to which you would support downtown area  Changes to Tualatin's code regarding the operation of mobile food units (e.g., food  Minor source  Strongly support  Somewhat support  Somewhat support  Somewhat oppose  7%  Strongly oppose  68%		•	Major source	30%
Word-of-mouth  Major source  46%  Not a source  21%  Please indicate the extent to which you would support basis (less than 24 hours) in the or oppose the following changes to Tualatin's code regarding the operation of mobile food units (e.g., food  Word-of-mouth  Major source  46%  Not a source  Strongly support  50mewhat support  Somewhat oppose  7%  Strongly oppose  69%		(Facebook, Twitter, Nextdoor, etc.)	Minor source	39%
Please indicate the extent Allow a food cart or truck on temporary to which you would support basis (less than 24 hours) in the or oppose the following downtown area changes to Tualatin's code regarding the operation of mobile food units (e.g., food  Minor source  Strongly support  Somewhat support  Somewhat oppose  7%			Not a source	32%
Please indicate the extent Allow a food cart or truck on temporary to which you would support basis (less than 24 hours) in the or oppose the following downtown area Changes to Tualatin's code regarding the operation of mobile food units (e.g., food		Word-of-mouth	Major source	33%
Please indicate the extent Allow a food cart or truck on temporary to which you would support basis (less than 24 hours) in the or oppose the following downtown area Somewhat support changes to Tualatin's code regarding the operation of mobile food units (e.g., food Strengty oppose 6%			Minor source	46%
to which you would support basis (less than 24 hours) in the or oppose the following downtown area Somewhat support changes to Tualatin's code regarding the operation of mobile food units (e.g., food			Not a source	21%
or oppose the following downtown area Somewhat support changes to Tualatin's code regarding the operation of mobile food units (e.g., food		basis (less than 24 hours) in the	Strongly support	62%
regarding the operation of Somewhat oppose 7% mobile food units (e.g., food	or oppose the following		Somewhat support	24%
Strongly oppose	regarding the operation of		Somewhat oppose	7%
			Strongly oppose	6%

Please indicate the extent to which you would support or oppose the following changes to Tualatin's code regarding the operation of mobile food units (e.g., food carts or trucks)?



#### **National Benchmark Tables**

This table contains the comparisons of Tualatin's results to those from other communities. The first column shows the comparison of Tualatin's rating to the benchmark. Tualatin's results are noted as being "higher", "lower" or "similar" to the benchmark, meaning that the average rating given by Tualatin residents is statistically similar to or different than the benchmark. The second column is Tualatin's "percent positive." Most commonly, the percent positive is the combination of the top two most positive response options (i.e., excellent/good). The third column is the rank assigned to Tualatin's rating among communities where a similar question was asked. The fourth column is the number of communities that asked a similar question. The fifth column shows the percentile for Tualatin's result — that is what percent of surveyed communities had a lower rating than Tualatin.

				% positive	Rank	Number of communities	Percentile
Quality of Life Please rate each of the following aspects of quality of life in Tualatin.	Tualatin as a place to live	Similar	91%	161		55	
		The overall quality of life	Similar	89%	155	386	58
	Please indicate how likely or unlikely you are to do each of the following.	Recommend living in Tualatin to someone who asks	Similar	89%	119	318	62
		Remain in Tualatin for the next five years	Similar	79%	232	316	26
	Please rate each of the following in the Tualatin community.	Overall image or reputation	Similar	80%	132	364	62
Governance	Please rate the quality of each of the following services in Tualatin.	Public information services	Similar	76%	57	318	82
		Overall customer service by Tualatin employees	Similar	85%	96	366	73
	Please rate the following categories of Tualatin government performance.	The value of services for the taxes paid to Tualatin	Similar	67%	58	371	84
		The overall direction that Tualatin is taking	Higher	72%	44	346	87
		The job Tualatin government does at welcoming resident involvement	Similar	63%	60	338	82
		Overall confidence in Tualatin government	Similar	65%	59	310	81
		Generally acting in the best interest of the community	Similar	72%	58	314	81
		Being honest	Higher	78%	38	305	87
		Being open and transparent to the public	Similar	72%	54	258	79
		Informing residents about issues facing the community	Similar	64%	66	262	75
		Treating all residents fairly	Higher	81%	16	311	95
		Treating residents with respect	Higher	85%	22	255	91

	Overall, how would you rate the quality of the services provided by each of the following?	The City of Tualatin	Similar	82%	107	365	70
		The Federal Government	Similar	41%	133	298	55
Economy	Please rate each of the following aspects of quality of life in Tualatin.	Tualatin as a place to work	Similar	75%	106	364	70
		Tualatin as a place to visit	Similar	55%	201	323	37
	Please rate each of the following characteristics as they relate to Tualatin as a whole.	Overall economic health	Similar	77%	119	317	62
	Please rate each of the following in the Tualatin community.	Overall quality of business and service establishments	Similar	72%	146	317	54
		Variety of business and service establishments	Similar	49%	146	253	42
		Vibrancy of downtown/commercial area	Similar	36%	211	296	29
		Employment opportunities	Similar	54%	91	330	72
		Shopping opportunities	Similar	60%	108	320	66
		Cost of living	Similar	36%	176	307	42
	Please rate the quality of each of the following services in Tualatin.	Economic development	Similar	61%	95	312	69
	Please rate how important, if at all, you think it is for the Tualatin community to focus on each of the following in the coming two years.	Overall economic health	Similar	85%	256	291	12
		What impact, if any, do you think the economy will have on your family income in the next 6 months? Do you think the impact will be:	Similar	21%	140	300	53
Mobility	Please rate each of the following characteristics as they relate to Tualatin as a whole.	Overall quality of the transportation system	Similar	58%	87	261	66
	Please also rate each of the following in the Tualatin community.	Traffic flow on major streets	Lower	27%	291	338	11
		Ease of public parking	Higher	76%	42	296	86
		Ease of travel by car	Similar	62%	211	328	35
		Ease of travel by public transportation	Similar	44%	103	300	65
		Ease of travel by bicycle	Similar	58%	108	328	66
		Ease of walking	Similar	73%	79	332	76
	Please indicate whether or not you have done each of the following in the last 12 months.	Used public transportation instead of driving	Higher	31%	57	282	80

Mobility	oden er ale renemmig in ale laet 12 menaler	Carpooled with other adults or children instead of driving alone	Higher	55%	43	299	85
		Walked or biked instead of driving	Higher	77%	29	301	90
	Please rate the quality of each of the following services in Tualatin.	Traffic enforcement	Similar	72%	105	359	70
		Traffic signal timing	Similar	55%	145	310	53
		Street repair	Higher	68%	44	351	87
		Street cleaning	Higher	87%	6	321	98
		Street lighting	Higher	80%	11	349	97
		Snow removal	Similar	57%	160	273	40
		Sidewalk maintenance	Higher	79%	23	321	93
		Bus or transit services	Higher	57%	62	289	78
	Please rate how important, if at all, you think it is for the Tualatin community to focus on each of the following in the coming two years.	Overall quality of the transportation system	Similar	80%	79	251	68
Community Design	Please rate each of the following aspects of quality of life in Tualatin.	Your neighborhood as a place to live	Similar	90%	123	324	61
	Please rate each of the following characteristics as they relate to Tualatin as a whole.	Overall design or layout of residential and commercial areas	Similar	58%	181	308	41
	Please also rate each of the following in the Tualatin community.	Well-planned residential growth	Similar	49%	103	255	59
		Well-planned commercial growth	Similar	45%	94	254	63
		Well-designed neighborhoods	Similar	66%	88	255	65
		Preservation of the historical or cultural character of the community	Similar	69%	49	251	80
		Public places where people want to spend time	Similar	68%	99	302	67
		Variety of housing options	Similar	50%	93	315	70
		Availability of affordable quality housing	Similar	25%	195	337	41
		Overall quality of new development	Similar	47%	209	326	35
		Overall appearance	Similar		110	340	67

Community Design	Please rate the quality of each of the following services in Tualatin.	Land use, planning and zoning	Similar	47%	153	321	52
		Code enforcement	Similar	59%	111	351	67
	Please rate how important, if at all, you think it is for the Tualatin community to focus on each of the following in the coming two years.	Overall design or layout of residential and commercial areas	Similar	77%	134	291	54
Utilities	Please rate each of the following characteristics as they relate to Tualatin as a whole.	Overall quality of the utility infrastructure	Higher	85%	22	252	91
	Please rate the quality of each of the following services in Tualatin.	Affordable high-speed internet access	Similar	65%	54	249	78
		Garbage collection	Similar	90%	44	331	86
		Drinking water	Higher	93%	8	319	97
		Sewer services	Higher	93%	15	316	95
		Storm water management	Higher	90%	7	331	98
	Diagon rate how important if at all you think it	Power (electric and/or gas) utility	Similar	87%	30	273	89
		Utility billing	Similar	78%	49	295	83
	Please rate how important, if at all, you think it is for the Tualatin community to focus on each of the following in the coming two years.	Overall quality of the utility infrastructure	Similar	84%	211	251	16
Safety	Please rate each of the following characteristics as they relate to Tualatin as a whole.	Overall feeling of safety	Similar	87%	150	356	57
	Please rate how safe or unsafe you feel:	In your neighborhood during the day	Similar	94%	155	335	53
		In Tualatin's downtown/commercial area during the day	Similar	92%	136	323	57
		From property crime	Similar	80%	126	263	52
		From violent crime	Similar	91%	95	263	64
		From fire, flood, or other natural disaster	Similar	86%	110	253	56
	Please rate the quality of each of the following services in Tualatin.	Police/Sheriff services	Similar	84%	160	383	56
	services in Tualatin.						
	services in Tualatin.	Crime prevention	Similar	82%	137	360	60
	services in Tualatin.	Crime prevention  Animal control	Similar				60

Fire prevention and education   Similar   75%   177   316   43
Please rate how important, if at all, you think it is for the Tualatin community to focus on each of the following in the coming two years.  Please rate each of the following characteristics as they relate to Tualatin as a whole.  Please also rate each of the following in the Tualatin community.  Please also rate each of the following in the Tualatin community.  Water resources  Air quality  Air quality  Please rate the quality of each of the following services in Tualatin.  Please rate the quality of each of the following exclusion of natural areas  Similar 73% 76 302 75  Tualatin open space  Recycling  Please rate how important, if at all, you think it is for the Tualatin community to focus on each of the following of the following in the Tualatin community to focus on each of the following in the Tualatin open space  Please rate how important, if at all, you think it is for the Tualatin community to focus on each of the following of natural environment  Please rate how important, if at all, you think it is for the Tualatin community to focus on each of the following of safety of natural environment  Similar 83% 73 317 77  Air quality of natural environment  Similar 83% 73 317 77  Air quality of natural environment  Similar 83% 73 317 77  Air quality of natural environment  Similar 83% 73 317 77  Air quality of natural environment  Similar 83% 73 317 77  Air quality of natural environment  Similar 83% 73 317 77  Air quality of natural environment  Please rate how important, if at all, you think it is for the Tualatin community to focus on each of the following in the environment  Please rate how important, if at all, you think it is for the Tualatin community to focus on each of the following in the recommunity of natural environment  Note that the following in the call the following in the recommunity in the community of natural environment  Note that the following in the call the following in the recommunity in the call the following in the recommunity in the call the following in the recommunity in the fol
is for the Tualatin community to focus on each of the following in the coming two years.    Please rate each of the following characteristics as they relate to Tualatin as a whole.    Please also rate each of the following in the Tualatin community.   Please also rate each of the following in the Tualatin community.   Please also rate each of the following in the Tualatin community.   Water resources   Higher   76%   66   234   72     Please rate the quality of each of the following services in Tualatin.   Please rate the quality of each of the following services in Tualatin.   Preservation of natural areas   Similar   73%   76   302   75     Recycling   Higher   84%   67   335   79     Please rate how important, if at all, you think it is for the Tualatin community to focus on each   Overall quality of natural environment   Similar   87%   101   291   65     Please rate how important, if at all, you think it is for the Tualatin community to focus on each   Overall quality of natural environment   Similar   87%   101   291   65     Recycling   Please rate how important, if at all, you think it is for the Tualatin community to focus on each   Overall quality of natural environment   Similar   87%   101   291   65     Recycling   Please rate how important, if at all, you think it is for the Tualatin community to focus on each   Overall quality of natural environment   Similar   87%   101   291   65
Natural environment should.    Please also rate each of the following in the Tualatin community.   Please rate the quality of each of the following services in Tualatin.   Please rate how important, if at all, you think it is for the Tualatin community to focus on each
Tualatin community.  Water resources  Higher 76% 66 234 72  Air quality  Similar 90% 88 303 71  Please rate the quality of each of the following services in Tualatin.  Preservation of natural areas Similar 73% 76 302 75  Tualatin open space Similar 72% 90 300 70  Recycling  Higher 84% 67 335 79  Yard waste pick-up  Please rate how important, if at all, you think it is for the Tualatin community to focus on each Overall quality of natural environment Similar 87% 101 291 65
Air quality  Please rate the quality of each of the following services in Tualatin.  Preservation of natural areas  Similar 73% 76 302 75  Tualatin open space  Similar 72% 90 300 70  Recycling  Higher 84% 67 335 79  Yard waste pick-up  Higher 84% 72 297 75  Please rate how important, if at all, you think it is for the Tualatin community to focus on each Overall quality of natural environment  Similar 87% 101 291 65
Please rate the quality of each of the following services in Tualatin.  Preservation of natural areas  Similar 73% 76 302 75  Tualatin open space  Similar 72% 90 300 70  Recycling  Higher 84% 67 335 79  Yard waste pick-up  Higher 84% 72 297 75  Please rate how important, if at all, you think it is for the Tualatin community to focus on each  Overall quality of natural environment  Similar 87% 101 291 65
Tualatin open space Similar 72% 90 300 70  Recycling Higher 84% 67 335 79  Yard waste pick-up Higher 84% 72 297 75  Please rate how important, if at all, you think it is for the Tualatin community to focus on each Overall quality of natural environment Similar 87% 101 291 65
Recycling  Higher 84% 67 335 79  Yard waste pick-up  Higher 84% 72 297 75  Please rate how important, if at all, you think it is for the Tualatin community to focus on each  Overall quality of natural environment  Similar 87% 101 291 65
Yard waste pick-up  Higher 84% 72 297 75  Please rate how important, if at all, you think it is for the Tualatin community to focus on each  Overall quality of natural environment  Similar 87% 101 291 65
Please rate how important, if at all, you think it is for the Tualatin community to focus on each Overall quality of natural environment Similar 87% 101 291 65
is for the Tualatin community to focus on each Overall quality of natural environment Similar 87% 101 291 65
Please rate each of the following  Parks and characteristics as they relate to Tualatin as a Overall quality of parks and recreation opportunities  Similar 83% 50 258 81  Recreation whole.
Please also rate each of the following in the Tualatin community.  Availability of paths and walking trails  Higher 83% 62 332 81
Fitness opportunities Similar 80% 76 304 75
Recreational opportunities Similar 71% 127 322 60
Please rate the quality of each of the following City parks Similar 86% 119 328 64 services in Tualatin.
Recreation programs or classes Similar 72% 154 325 52
Recreation centers or facilities Similar 73% 149 312 52
Please rate how important, if at all, you think it is for the Tualatin community to focus on each of the following in the coming two years.  Overall quality of parks and recreation opportunities  Similar 82% 81 252 68
Health and wellness  Please rate each of the following characteristics as they relate to Tualatin as a Overall health and wellness opportunities  Similar 75% 141 310 54 whole.

Health and wellness	Please also rate each of the following in the Tualatin community.	Availability of affordable quality food	Similar	51%	201	301	33
		Availability of affordable quality health care	Similar	63%	103	308	66
		Availability of preventive health services	Similar	68%	98	295	67
		Availability of affordable quality mental health care	Similar	47%	108	299	64
	Please rate the quality of each of the following services in Tualatin.	Health services	Similar	78%	72	292	75
	Please rate how important, if at all, you think it is for the Tualatin community to focus on each of the following in the coming two years.	Overall health and wellness opportunities	Similar	71%	185	291	36
		Please rate your overall health.	Similar	67%	116	297	61
Education, Arts and	Please rate each of the following characteristics as they relate to Tualatin as a whole.	Overall opportunities for education, culture, and the arts	Similar	65%	173	313	45
Culture	Please also rate each of the following in the Tualatin community.	Opportunities to attend cultural/arts/music activities	Similar	52%	179	318	43
		Community support for the arts	Similar	61%	115	251	54
		Availability of affordable quality childcare/preschool	Similar	50%	115	310	63
		K-12 education	Similar	72%	151	313	51
		Adult educational opportunities	Similar	45%	185	303	39
		Opportunities to attend special events and festivals	Similar	59%	189	308	38
	Please rate the quality of each of the following services in Tualatin.	Public library services	Similar	91%	73	327	77
	Please rate how important, if at all, you think it is for the Tualatin community to focus on each of the following in the coming two years.	Overall opportunities for education, culture, and the arts	Similar	69%	206	291	29
Inclusivity and Engagement	Please rate each of the following aspects of quality of life in Tualatin.	Tualatin as a place to raise children	Similar	92%	125	374	65
		Tualatin as a place to retire	Similar	62%	186	369	48
		Sense of community	Similar	60%	206	335	37
	Please rate each of the following characteristics as they relate to Tualatin as a whole.	Residents' connection and engagement with their community	Similar	52%	162	255	36
	Please rate the job you feel the Tualatin community does at each of the following.	Making all residents feel welcome	Similar	77%	58	257	77
		Attracting people from diverse backgrounds	Similar	60%	84	254	67

	Please rate the job you feel the Tualatin community does at each of the following.	Valuing/respecting residents from diverse backgrounds	Similar	70%	57	255	78
		Taking care of vulnerable residents	Similar	57%	80	251	68
	Please also rate each of the following in the Tualatin community.	Sense of civic/community pride	Similar	58%	147	251	41
		Neighborliness of residents	Similar	62%	140	303	53
		Opportunities to participate in social events and activities	Similar	59%	187	313	40
		Opportunities to volunteer	Similar	63%	161	308	47
		Opportunities to participate in community matters	Similar	64%	102	308	67
		Openness and acceptance of the community toward people of diverse backgrounds	Similar	71%	49	326	85
i	Please rate how important, if at all, you think it is for the Tualatin community to focus on each of the following in the coming two years.	Residents' connection and engagement with their community	Similar	69%	150	291	48
	Please indicate whether or not you have done each of the following in the last 12 months.	Contacted the City of Tualatin for help or information	Lower	31%	319	330	3
		Contacted Tualatin elected officials to express your opinion	Similar	11%	248	301	17
		Attended a local public meeting	Similar	17%	187	304	38
		Watched a local public meeting	Lower	11%	283	293	3
		Volunteered your time to some group/activity	Similar	26%	217	307	29
		Campaigned or advocated for a local issue, cause, or candidate	Lower	7%	288	297	3
		Voted in your most recent local election	Similar	77%	123	251	51
	In general, how many times do you:	Access the internet from your home	Similar	94%	126	250	50
		Access the internet from your cell phone	Similar	94%	106	252	58
		Visit social media sites	Similar	75%	208	252	17
		Use or check email	Similar	97%	116	253	54
		Share your opinions online	Similar	28%	125	251	50
		Shop online	Similar	59%	92	250	63

## **Custom Benchmark Tables**

This table contains the comparisons of Tualatin's results to other communities in the Western region of the United States with fewer than 75,000 residents. The first column shows the comparison of Tualatin's rating to the benchmark. Tualatin's results are noted as being "higher", "lower" or "similar" to the benchmark, meaning that the average rating given by Tualatin residents is statistically similar to or different than the benchmark. The second column is Tualatin's "percent positive." Most commonly, the percent positive is the combination of the top two most positive response options (i.e., excellent/good). The third column is the rank assigned to Tualatin's rating among communities where a similar question was asked. The fourth column is the number of communities that asked a similar question. The fifth column shows the percentile for Tualatin's result -- that is what percent of surveyed communities had a lower rating than Tualatin.

				% positive	Number of communities	Percentile
Quality of Life	Please rate each of the following aspects of quality of life in Tualatin.		ar 91'	<b>6</b> 2:	2 58	63
		The overall quality of life Similar	ır 89°	% <b>2</b> :	2 60	65
	Please indicate how likely or unlikely you are to do each of the following.	Recommend living in Tualatin to someone who asks  High	er 89°	6 1 <sup>-</sup>	51	80
	-	Remain in Tualatin for the next five years Similar	ır 79'	<b>6</b> 38	51	27
	Please rate each of the following in the Tualatin community.	Overall image or reputation Simils	ır 80'	<b>6</b> 20	54	64
- -	Please rate the quality of each of the following services in Tualatin.	Public information services High	er <b>76</b> °	6	<b>7</b> 51	88
		Overall customer service by Tualatin employees Simils	ır 85°	6 1 <sup>-</sup>	55	81
	Please rate the following categories of Tualatin government performance.	The value of services for the taxes paid to Tualatin High	er 67'	6	5 55	90
	performance.	The overall direction that Tualatin is taking  High	er <b>72</b> º	<b>6</b>	57	96
		The job Tualatin government does at welcoming resident involvement High	er 63°	6	55	85
		Overall confidence in Tualatin government High	er 65°	6	5 50	92
		Generally acting in the best interest of the community  High	er <b>72</b> º	6	50	94

C	Please rate the following categories of Tualatin government performance.	Being honest	Higher	78%	3	50	96
		Being open and transparent to the public	Higher	72%	6	44	88
		Informing residents about issues facing the community	Higher	64%	6	44	88
		Treating all residents fairly	Higher	81%	1	51	100
		Treating residents with respect	Higher	85%	2	43	97
	Overall, how would you rate the quality of the services provided by each of the following?	The City of Tualatin	Similar	82%	8	58	87
		The Federal Government	Similar	41%	20	49	61
-	aspects of quality of life in Tualatin.	Tualatin as a place to work	Higher	75%	12	57	80
		Tualatin as a place to visit	Similar	55%	29	50	44
	Please rate each of the following characteristics as they relate to Tualatin as a whole.	Overall economic health	Higher	77%	14	51	74
	the Tualatin community.	Overall quality of business and service establishments	Similar	72%	17	53	69
		Variety of business and service establishments	Similar	49%	16	43	65
		Vibrancy of downtown/commercial area	Similar	36%	29	49	42
		Employment opportunities	Higher	54%	6	56	91
		Shopping opportunities	Higher	60%	10	56	83
		Cost of living	Similar	36%	11	50	80

,	Please rate the quality of each of the following services in Tualatin.	Economic development	Higher	61%	5	49	91
	Please rate how important, if at all, you think it is for the Tualatin community to focus on each of the following in the coming two years.	Overall economic health	Similar	85%	40	48	18
		What impact, if any, do you think the economy will have on your family income in the next 6 months? Do you think the impact will be:	Similar	21%	22	49	57
Mobility	Please rate each of the following characteristics as they relate to Tualatin as a whole.	Overall quality of the transportation system	Similar	58%	13	43	72
	Please also rate each of the following in the Tualatin community.	Traffic flow on major streets	Lower	27%	46	55	18
		Ease of public parking	Higher	76%	6	50	90
		Ease of travel by car	Similar	62%	32	56	43
		Ease of travel by public transportation	Similar	44%	16	50	70
		Ease of travel by bicycle	Similar	58%	26	56	54
		Ease of walking	Similar	73%	17	56	71
	Please indicate whether or not you have done each of the following in the last 12 months.	Used public transportation instead of driving	Similar	31%	12	48	77
		Carpooled with other adults or children instead of driving alone	Similar	55%	10	49	81
		Walked or biked instead of driving	Higher	77%	13	50	76
	Please rate the quality of each of the following services in Tualatin.	Traffic enforcement	Similar	72%	8	57	87
		Traffic signal timing	Similar	55%	19	48	62
		Street repair	Higher	68%	4	57	94

Mobility F	Please rate the quality of each of the following services in Tualatin.	Street cleaning	Higher	87%	2	56	98
		Street lighting	Higher	80%	2	50	97
		Snow removal	Similar	57%	17	41	60
		Sidewalk maintenance	Higher	79%	4	48	93
		Bus or transit services	Higher	57%	9	44	81
	Please rate how important, if at all, you think it is for the Tualatin community to focus on each of the following in the coming two years.	Overall quality of the transportation system	Similar	80%	11	42	76
Design	Please rate each of the following aspects of quality of life in Tualatin.	Your neighborhood as a place to live	Similar	90%	21	54	62
	Please rate each of the following characteristics as they relate to Tualatin as a whole.	Overall design or layout of residential and commercial areas	Similar	58%	19	50	64
	Please also rate each of the following in the Tualatin community.	Well-planned residential growth	Similar	49%	9	42	80
		Well-planned commercial growth	Higher	45%	5	42	90
		Well-designed neighborhoods	Similar	66%	8	42	83
		Preservation of the historical or cultural character of the community	Similar	69%	12	42	73
		Public places where people want to spend time	Similar	68%	15	48	70
		Variety of housing options	Higher	50%	3	53	96
		Availability of affordable quality housing	Similar	25%	18	54	68
		Overall quality of new development	Similar	47%	20	53	64

Design	Please also rate each of the following in the Tualatin community.	Overall appearance	Similar	77%	15	54	73
	Please rate the quality of each of the following services in Tualatin.	Land use, planning and zoning	Similar	47%	14	54	75
		Code enforcement	Higher	59%	10	55	83
	Please rate how important, if at all, you think it is for the Tualatin community to focus on each of the following in the coming two years.	Overall design or layout of residential and commercial areas	Similar	77%	24	48	52
Utilities	Please rate each of the following characteristics as they relate to Tualatin as a whole.	Overall quality of the utility infrastructure	Higher	85%	3	42	95
	Please rate the quality of each of the following services in Tualatin.	Affordable high-speed internet access	Higher	65%	2	43	97
		Garbage collection	Higher	90%	7	51	88
		Drinking water	Higher	93%	3	50	96
		Sewer services	Higher	93%	1	47	100
		Storm water management	Higher	90%	2	52	98
		Power (electric and/or gas) utility	Higher	87%	2	43	97
		Utility billing	Higher	78%	6	46	89
	Please rate how important, if at all, you think it is for the Tualatin community to focus on each of the following in the coming two years.	Overall quality of the utility infrastructure	Similar	84%	36	42	16
Safety	Please rate each of the following characteristics as they relate to Tualatin as a whole.	Overall feeling of safety	Similar	87%	27	53	50
	Please rate how safe or unsafe you feel:	In your neighborhood during the day	Similar	94%	28	53	49
		In Tualatin's downtown/commercial area during the day	Similar	92%	26	51	50

	Please rate how safe or unsafe you feel:		ilar	80%	20	43	55
		From violent crime Sim	ilar	91%	23	43	48
		From fire, flood, or other natural disaster Sin	ilar	86%	8	42	83
	Please rate the quality of each of the following services in Tualatin.	Police/Sheriff services Sim	ilar	84%	21	60	66
		Crime prevention Sin	ilar	82%	18	55	68
		Animal control Sim	ilar	74%	15	52	73
		Ambulance or emergency medical services Sim	ilar	87%	20	48	60
		Fire services Sin	ilar	90%	22	51	58
		Fire prevention and education Sim	ilar	75%	19	46	60
		Emergency preparedness Sim	ilar	73%	10	51	82
	Please rate how important, if at all, you think it is for the Tualatin community to focus on each of the following in the coming two years.	Overall feeling of safety Sin	ilar	90%	25	48	50
Natural environment	Please rate each of the following characteristics as they relate to Tualatin as a whole.	Overall quality of natural environment Sin	ilar	83%	20	53	64
	Please also rate each of the following in the Tualatin community.	Cleanliness Hig	her	86%	16	52	71
	community.	Water resources Hig	her	76%	12	37	70
		Air quality Sin	ilar	90%	14	50	74
	Please rate the quality of each of the following services in Tualatin.	Preservation of natural areas Sin	ilar	73%	15	48	70

Natural environmen	Please rate the quality of each of the following services in Tualatin.	Tualatin open space	Similar	72%	18	49	65
		Recycling	Higher	84%	5	49	91
		Yard waste pick-up	Higher	84%	8	41	82
	Please rate how important, if at all, you think it is for the Tualatin community to focus on each of the following in the coming two years.	Overall quality of natural environment	Similar	87%	19	48	62
Parks and Recreation	Please rate each of the following characteristics as they relate to Tualatin as a whole.	Overall quality of parks and recreation opportunities	Higher	83%	11	42	76
	Please also rate each of the following in the Tualatin community.	Availability of paths and walking trails	Higher	83%	13	52	76
	·	Fitness opportunities	Similar	80%	17	50	68
		Recreational opportunities	Similar	71%	24	56	58
	Please rate the quality of each of the following services in Tualatin.	City parks	Similar	86%	19	53	66
		Recreation programs or classes	Similar	72%	26	52	51
		Recreation centers or facilities	Similar	73%	26	52	51
	Please rate how important, if at all, you think it is for the Tualatin community to focus on each of the following in the coming two years.	Overall quality of parks and recreation opportunities	Similar	82%	13	42	71
Health and wellness	Please rate each of the following characteristics as they relate to Tualatin as a whole.	Overall health and wellness opportunities	Similar	75%	21	50	60
	Please also rate each of the following in the Tualatin community.	Availability of affordable quality food	Similar	51%	23	50	56
	-	Availability of affordable quality health care	Higher	63%	5	50	92
		Availability of preventive health services	Higher	68%	7	48	87

Health and wellness	Please also rate each of the following in the Tualatin community.	Availability of affordable quality mental health care	Higher	47%	4	48	93
	Please rate the quality of each of the following services in Tualatin.	Health services	Higher	78%	6	47	89
	Please rate how important, if at all, you think it is for the Tualatin community to focus on each of the following in the coming two years.	Overall health and wellness opportunities	Similar	71%	25	48	50
		Please rate your overall health.	Similar	67%	23	48	54
Education, Arts and Culture	Please rate each of the following characteristics as they relate to Tualatin as a whole.	Overall opportunities for education, culture, and the arts	Similar	65%	19	49	63
	Please also rate each of the following in the Tualatin community.	Opportunities to attend cultural/arts/music activities	Similar	52%	26	55	54
	·	Community support for the arts	Similar	61%	17	42	61
		Availability of affordable quality childcare/preschool	Higher	50%	8	52	86
		K-12 education	Similar	72%	20	51	62
		Adult educational opportunities	Similar	45%	17	50	68
		Opportunities to attend special events and festivals	Similar	59%	31	51	41
	Please rate the quality of each of the following services in Tualatin.	Public library services	Similar	91%	10	50	82
	Please rate how important, if at all, you think it is for the Tualatin community to focus on each of the following in the coming two years.	Overall opportunities for education, culture, and the arts	Similar	69%	26	48	47
Inclusivity and Engagement	Please rate each of the following aspects of quality of life in Tualatin.		Similar	92%	18	58	70
-		Tualatin as a place to retire	Similar	62%	31	58	48
		Sense of community	Similar	60%	31	54	44

Engagement	Please rate each of the following characteristics as they relate to Tualatin as a whole.	Residents' connection and engagement with their community	Similar	52%	25	43	44
	Please rate the job you feel the Tualatin community does at each of the following.	Making all residents feel welcome	Similar	77%	9	45	82
	-	Attracting people from diverse backgrounds	Higher	60%	7	45	86
		Valuing/respecting residents from diverse backgrounds	Higher	70%	5	44	90
		Taking care of vulnerable residents	Higher	57%	7	43	86
	Please also rate each of the following in the Tualatin community.	Sense of civic/community pride	Similar	58%	21	42	52
		Neighborliness of residents	Similar	62%	21	49	59
		Opportunities to participate in social events and activities	Similar	59%	33	55	41
		Opportunities to volunteer	Similar	63%	25	51	52
		Opportunities to participate in community matters	Similar	64%	16	53	71
		Openness and acceptance of the community toward people of diverse backgrounds	Higher	71%	3	55	96
	Please rate how important, if at all, you think it is for the Tualatin community to focus on each of the following in the coming two years.	Residents' connection and engagement with their community	Similar	69%	24	48	52
Participation	Please indicate whether or not you have done each of the following in the last 12 months.	Contacted the City of Tualatin for help or information	Lower	31%	51	54	7
		Contacted Tualatin elected officials to express your opinion	Similar	11%	44	50	14
		Attended a local public meeting	Similar	17%	42	52	21
		Watched a local public meeting	Lower	11%	47	48	4

ŀ	Please indicate whether or not you have done each of the following in the last 12 months.	Volunteered your time to some group/activity	Similar	26%	37	51	29
		Campaigned or advocated for a local issue, cause, or candidate	Lower	7%	44	48	10
		Voted in your most recent local election	Similar	77%	33	44	27
	In general, how many times do you:	Access the internet from your home	Similar	94%	24	40	42
		Access the internet from your cell phone	Similar	94%	19	42	57
		Visit social media sites	Similar	75%	27	42	38
		Use or check email	Similar	97%	27	42	38
		Share your opinions online	Similar	28%	15	42	66
		Shop online	Similar	59%	21	42	52

## **Full Trends**

This table contains the trends over time for the City of Tualatin. The combined "percent positive" responses for each survey year are presented (e.g., excellent/good or yes). If an item was not included during an administration of the survey, no percentage will be shown in the table. If the difference between the 2020 and 2023 surveys is greater than 6 percentage points, the change is statistically significant.

It is important to note that in 2020, The NCS survey was updated to include new and refreshed items. Consequently, some of the trends may be impacted due to wording modifications that could have potentially altered the meaning of the item for the respondent.

			2010	2013	2016	2020	2023
Quality of Life	Please rate each of the following aspects of quality of life in Tualatin.	Tualatin as a place to live	91%	88%	94%	92%	91%
		The overall quality of life	84%	83%	90%	88%	89%
	Please indicate how likely or unlikely you are to do each of the following.	Recommend living in Tualatin to someone who asks	95%	90%	91%	92%	89%
		Remain in Tualatin for the next five years	87%	83%	83%	82%	79%
	Please rate each of the following in the Tualatin community.	Overall image or reputation	79%	80%	83%	81%	80%
Health and wellness	Please rate each of the following characteristics as they relate to Tualatin as a whole.	Overall health and wellness opportunities			81%	81%	75%
	Please also rate each of the following in the Tualatin community.	Availability of affordable quality food	63%	67%	70%	70%	51%
	•	Availability of affordable quality health care	64%	69%	77%	80%	63%
		Availability of preventive health services	61%	68%	73%	80%	68%
		Availability of affordable quality mental health care			52%	56%	47%
	Please rate the quality of each of the following services in Tualatin.	Health services	71%	84%	84%	84%	78%
	Please rate how important, if at all, you think it is for the Tualatin community to focus on each of the following in the coming two years.	Overall health and wellness opportunities			61%	76%	71%
		Please rate your overall health.			73%	69%	67%
Utilities	Please rate each of the following characteristics as they relate to Tualatin as a whole.	Overall quality of the utility infrastructure				85%	85%

	Please rate the quality of each of the following services in Tualatin.	Affordable high-speed internet access				62%	65%
		Garbage collection	84%	92%	88%	89%	90%
		Drinking water	84%	83%	86%	88%	93%
		Sewer services	88%	86%	87%	91%	93%
		Storm water management	74%	79%	81%	87%	90%
		Power (electric and/or gas) utility	84%	85%	87%	89%	87%
		Utility billing			82%	81%	78%
	Please rate how important, if at all, you think it is for the Tualatin community to focus on each of the following in the coming two years.	Overall quality of the utility infrastructure				83%	84%
Economy	Please rate each of the following aspects of quality of life in Tualatin.	Tualatin as a place to work	58%	66%	76%	79%	75%
		Tualatin as a place to visit			55%	55%	55%
	Please rate each of the following characteristics as they relate to Tualatin as a whole.	Overall economic health			78%	83%	77%
	Please rate each of the following in the Tualatin community.	Overall quality of business and service establishments	68%	67%	75%	83%	72%
		Variety of business and service establishments				63%	49%
		Vibrancy of downtown/commercial area			50%	44%	36%
		Employment opportunities	27%	40%	56%	60%	54%
		Shopping opportunities	65%	62%	74%	65%	60%
		Cost of living			38%	40%	36%

Economic Please rate the quality of each of the following services in Tualstin. Some state that the properties of the following services in Tualstin. Some state how important, if at all, you think it is for the Tualstin Some state how important, if at all, you think it is for the Tualstin. Some state how important if a tall, you think it is for the Tualstin Some state of the following in the coming two years.    Must impact, if any, do you think the aconomy will have on your family income in the next 6 months? Do you think the impact will be:    Participation   Please indicate whether or not you   Confacted the City of Tualstin for help or information   15%   21%   32%   36%   31%   34%								
Verall economic health community to focus on such of the following in the coming two years.  What impact, if any, do you think the economy will have on your family income in the next 6 months? Do you think the impact will be:  Participation Please indicate whether or not you have done each of the following in the last 12 months.  Contacted Tualatin elected officials to express your opinion the last 12 months.  Contacted Tualatin elected officials to express your opinion the last 12 months.  Attended a local public meeting 17% 19% 12% 16% 17% 19% 12% 16% 17% 19% 12% 16% 17% 19% 12% 16% 17% 19% 12% 16% 17% 19% 12% 16% 17% 19% 12% 16% 17% 19% 12% 16% 17% 19% 12% 16% 17% 19% 12% 16% 17% 19% 12% 16% 17% 19% 12% 16% 17% 19% 19% 19% 19% 19% 19% 19% 19% 19% 19	Economy		Economic development	50%	54%	69%	71%	61%
Participation   Please indicate whether or not you have done each of the following in the last 12 months.   Contacted the City of Tualatin for help or information have done each of the following in the last 12 months.		you think it is for the Tualatin community to focus on each of the	Overall economic health			89%	91%	85%
have done each of the following in the last 12 months.  Contacted Tualatin elected officials to express your opinion 10% 12% 11% 11% 11% 11% 11% 11% 11% 11% 12% 16% 17% 12% 16% 17% 12% 16% 17% 12% 16% 17% 12% 16% 17% 12% 16% 17% 12% 16% 17% 12% 16% 17% 12% 16% 17% 12% 16% 17% 12% 16% 17% 12% 16% 17% 12% 16% 17% 12% 16% 17% 12% 16% 17% 12% 16% 17% 12% 16% 17% 12% 16% 12% 16% 12% 16% 17% 12% 16% 1			your family income in the next 6 months? Do you think the	16%	21%	32%	18%	21%
Attended a local public meeting 17% 19% 12% 16% 17%  Watched a local public meeting 27% 24% 8% 11% 11%  Volunteered your time to some group/activity 33% 34% 29% 26% 26%  Campaigned or advocated for a local issue, cause, or candidate  Voted in your most recent local election 85% 84% 76% 77%  In general, how many times do you: Access the internet from your home 94% 94%  Access the internet from your cell phone 93% 94%  Visit social media sites 76% 75%  Use or check email 96% 97%  Share your opinions online 30% 28%  Shop online 51% 59%  Education, Please rate each of the following characteristics as they relate to Overall opportunities for education, culture, and the arts 72% 61% 65%	Particpation	have done each of the following in	Contacted the City of Tualatin for help or information	55%	47%	32%	36%	31%
Watched a local public meeting  27% 24% 8% 11% 11%  Volunteered your time to some group/activity  33% 34% 29% 26% 26%  Campaigned or advocated for a local issue, cause, or candidate  Voted in your most recent local election  85% 84% 76% 77%  In general, how many times do you:  Access the internet from your home  94% 94%  Visit social media sites  76% 75%  Use or check email  96% 97%  Share your opinions online  51% 59%  Education, Arts and Characteristics as they relate to Overall opportunities for education, culture, and the arts  72% 61% 65%			Contacted Tualatin elected officials to express your opinion			10%	12%	11%
Volunteered your time to some group/activity  33% 34% 29% 26% 26%  Campaigned or advocated for a local issue, cause, or candidate  Voted in your most recent local election  85% 84% 76% 77%  In general, how many times do you:  Access the internet from your home  94% 94%  Visit social media sites  76% 75%  Use or check email  96% 97%  Share your opinions online  51% 59%  Education, Arts and Characteristics as they relate to Overall opportunities for education, culture, and the arts  72% 61% 65%			Attended a local public meeting	17%	19%	12%	16%	17%
Campaigned or advocated for a local issue, cause, or candidate  Voted in your most recent local election  85% 84% 76% 77%  In general, how many times do you:  Access the internet from your home  94% 94%  Access the internet from your cell phone  93% 94%  Visit social media sites  76% 75%  Use or check email  96% 97%  Share your opinions online  30% 28%  Shop online  Delease rate each of the following Arts and Characteristics as they relate to  Overall opportunities for education, culture, and the arts  72% 61% 65%			Watched a local public meeting	27%	24%	8%	11%	11%
Voted in your most recent local election    Solution   Now many times do you:		In general, how many times do you:	Volunteered your time to some group/activity	33%	34%	29%	26%	26%
In general, how many times do you:  Access the internet from your home  Access the internet from your cell phone  93% 94%  Visit social media sites  76% 75%  Use or check email  96% 97%  Share your opinions online  30% 28%  Shop online  51% 59%  Education, Arts and characteristics as they relate to Overall opportunities for education, culture, and the arts  72% 61% 65%						15%	10%	7%
Access the internet from your cell phone 93% 94%  Visit social media sites 76% 75%  Use or check email 96% 97%  Share your opinions online 30% 28%  Shop online 51% 59%  Education, Arts and characteristics as they relate to Overall opportunities for education, culture, and the arts 72% 61% 65%			Voted in your most recent local election	85%	84%		76%	77%
Visit social media sites  76% 75%  Use or check email  96% 97%  Share your opinions online  30% 28%  Shop online  51% 59%  Education, Arts and Please rate each of the following characteristics as they relate to  Overall opportunities for education, culture, and the arts  72% 61% 65%			Access the internet from your home				94%	94%
Use or check email  Share your opinions online  30% 28%  Shop online  51% 59%  Education, Arts and Characteristics as they relate to  Overall opportunities for education, culture, and the arts  72% 61% 65%			Access the internet from your cell phone				93%	94%
Share your opinions online  Shop online  Shop online  51% 59%  Education, Arts and Please rate each of the following characteristics as they relate to  Overall opportunities for education, culture, and the arts  72% 61% 65%			Visit social media sites				76%	75%
Shop online  Shop online  51% 59%  Education, Arts and Please rate each of the following characteristics as they relate to  Overall opportunities for education, culture, and the arts  72% 61% 65%			Use or check email				96%	97%
Education, Please rate each of the following characteristics as they relate to Overall opportunities for education, culture, and the arts 72% 61% 65%			Share your opinions online				30%	28%
Arts and characteristics as they relate to Overall opportunities for education, culture, and the arts 72% 61% 65%			Shop online				51%	59%
	Arts and	characteristics as they relate to	Overall opportunities for education, culture, and the arts			72%	61%	65%

Education, Arts and Culture	Please also rate each of the following in the Tualatin	Opportunities to attend cultural/arts/music activities	41%	48%	64%	54%	52%
	community.	Community support for the arts				62%	61%
		Availability of affordable quality childcare/preschool	43%	50%	60%	62%	50%
		K-12 education	79%	85%	87%	82%	72%
		Adult educational opportunities			57%	56%	45%
		Opportunities to attend special events and festivals			76%	66%	59%
	Please rate the quality of each of the following services in Tualatin.	Public library services	91%	93%	92%	95%	91%
	Please rate how important, if at all, you think it is for the Tualatin community to focus on each of the following in the coming two years.	Overall opportunities for education, culture, and the arts			72%	69%	69%
Community Design	Please rate each of the following aspects of quality of life in Tualatin.	Your neighborhood as a place to live	83%	82%	89%	86%	90%
	Please rate each of the following characteristics as they relate to Tualatin as a whole.	Overall design or layout of residential and commercial areas			61%	61%	58%
	Please also rate each of the following in the Tualatin community.	Well-planned residential growth				61%	49%
	community.	Well-planned commercial growth				52%	45%
		Well-designed neighborhoods				69%	66%
		Preservation of the historical or cultural character of the community				75%	69%
		Public places where people want to spend time			77%	63%	68%
		Variety of housing options	69%	62%	57%	53%	50%
		Availability of affordable quality housing	50%	45%	31%	31%	25%

Community Design	Please also rate each of the following in the Tualatin community.	Overall quality of new development	68%	69%	70%	58%	47%
		Overall appearance	81%	79%	89%	81%	77%
	Please rate the quality of each of the following services in Tualatin.	Land use, planning and zoning	48%	56%	54%	56%	47%
		Code enforcement	57%	58%	58%	59%	59%
	Please rate how important, if at all, you think it is for the Tualatin community to focus on each of the following in the coming two years.	Overall design or layout of residential and commercial areas			75%	75%	77%
Parks and Recreation	Please rate each of the following characteristics as they relate to Tualatin as a whole.	Overall quality of parks and recreation opportunities				89%	83%
	Please also rate each of the following in the Tualatin community.	Availability of paths and walking trails	66%	64%	83%	82%	83%
	<b>-</b>	Fitness opportunities			83%	82%	80%
		Recreational opportunities	53%	62%	76%	72%	71%
	Please rate the quality of each of the following services in Tualatin.	City parks	95%	94%	92%	88%	86%
		Recreation programs or classes	71%	84%	76%	73%	72%
		Recreation centers or facilities	72%	73%	74%	67%	73%
	Please rate how important, if at all, you think it is for the Tualatin community to focus on each of the following in the coming two years.	Overall quality of parks and recreation opportunities				83%	82%
Governance F	Please rate the quality of each of the following services in Tualatin.	Public information services	73%	83%	74%	78%	76%
		Overall customer service by Tualatin employees	85%	78%	86%	87%	85%
	Please rate the following categories of Tualatin government performance.	The value of services for the taxes paid to Tualatin	58%	62%	61%	65%	67%
		The overall direction that Tualatin is taking	71%	70%	69%	71%	72%

C	Please rate the following categories of Tualatin government performance.	The job Tualatin government does at welcoming resident involvement	62%	69%	61%	69%	63%
		Overall confidence in Tualatin government			69%	66%	65%
		Generally acting in the best interest of the community			69%	72%	72%
		Being honest			67%	77%	78%
		Being open and transparent to the public				71%	72%
		Informing residents about issues facing the community				69%	64%
		Treating all residents fairly			71%	77%	81%
		Treating residents with respect			8	82%	85%
	Overall, how would you rate the quality of the services provided by each of the following?	The City of Tualatin	85%	83%	89%	84%	82%
	•	The Federal Government	36%	38%		37%	41%
Natural environment	Please rate each of the following characteristics as they relate to Tualatin as a whole.	Overall quality of natural environment	81%	87%	87%	91%	83%
	Please also rate each of the following in the Tualatin community.	Cleanliness	88%	84%	88%	85%	86%
	community.	Water resources				69%	76%
		Air quality	84%	80%	89%	86%	90%
	Please rate the quality of each of the following services in Tualatin.	Preservation of natural areas	69%	74%	76%	78%	73%
		Tualatin open space			72%	75%	72%
		Recycling	84%	91%	89%	79%	84%

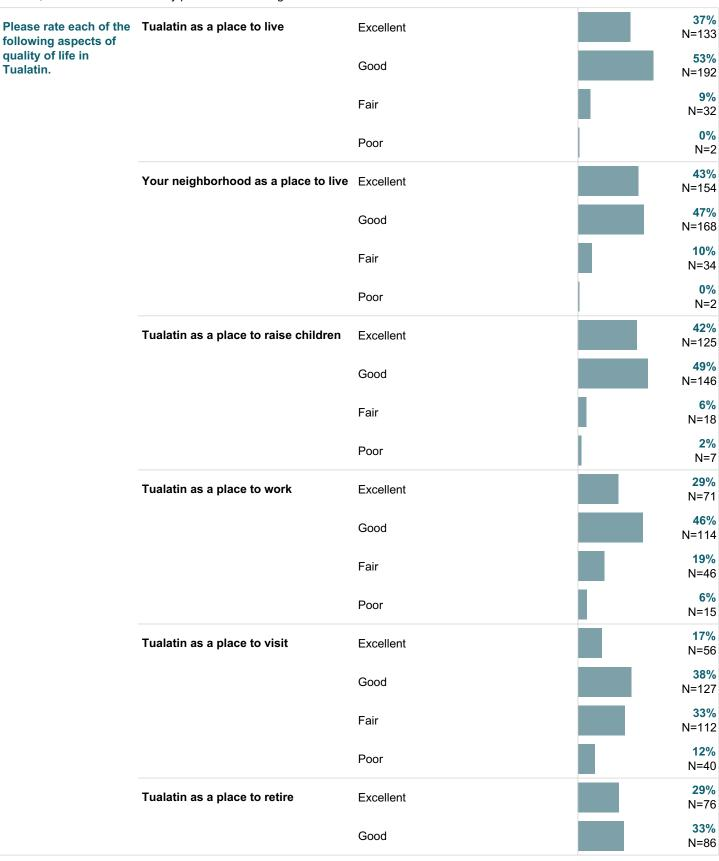
Natural environment	Please rate the quality of each of the following services in Tualatin.	Yard waste pick-up	84%	92%	90%	87%	84%
	Please rate how important, if at all, you think it is for the Tualatin community to focus on each of the following in the coming two years.	Overall quality of natural environment			82%	87%	87%
Inclusivity and Engagement	Please rate each of the following aspects of quality of life in Tualatin.	Tualatin as a place to raise children	85%	88%	93%	90%	92%
		Tualatin as a place to retire	60%	59%	68%	71%	62%
		Sense of community	64%	66%	63%	68%	60%
	Please rate each of the following characteristics as they relate to Tualatin as a whole.	Residents' connection and engagement with their community				62%	52%
	Tualatin community does at each of the following.	Making all residents feel welcome				78%	77%
		Attracting people from diverse backgrounds				58%	60%
		Valuing/respecting residents from diverse backgrounds				70%	70%
		Taking care of vulnerable residents				69%	57%
	Please also rate each of the following in the Tualatin community.	Sense of civic/community pride				63%	58%
		Neighborliness of residents			66%	66%	62%
		Opportunities to participate in social events and activities	54%	65%	68%	63%	59%
		Opportunities to volunteer	67%	73%	76%	70%	63%
		Opportunities to participate in community matters	64%	74%	66%	70%	64%
	Please rate how important if at -!!	Openness and acceptance of the community toward people of diverse backgrounds	63%	69%	62%	62%	71%
	Please rate how important, if at all, you think it is for the Tualatin community to focus on each of the following in the coming two years.	Residents' connection and engagement with their community			74%	64%	69%

Mobility	Please rate each of the following characteristics as they relate to Tualatin as a whole.	Overall quality of the transportation system				60%	58%
	Please also rate each of the following in the Tualatin community.	Traffic flow on major streets	23%	29%	16%	30%	27%
	·	Ease of public parking			60%	63%	76%
		Ease of travel by car	41%	50%	40%	56%	62%
		Ease of travel by public transportation	51%	47%	46%	43%	44%
		Ease of travel by bicycle	52%	51%	67%	61%	58%
		Ease of walking	69%	67%	76%	80%	73%
	Please indicate whether or not you have done each of the following in the last 12 months.	Used public transportation instead of driving			27%	24%	31%
		Carpooled with other adults or children instead of driving alone			48%	44%	55%
		Walked or biked instead of driving			65%	63%	77%
	Please rate the quality of each of the following services in Tualatin.	Traffic enforcement	62%	66%	64%	69%	72%
		Traffic signal timing	50%	53%	44%	47%	55%
		Street repair	61%	58%	69%	66%	68%
		Street cleaning	81%	87%	85%	84%	87%
		Street lighting	74%	75%	83%	78%	80%
		Snow removal	31%	60%	66%	68%	57%
		Sidewalk maintenance	59%	70%	66%	69%	79%

Mobility	Please rate the quality of each of the following services in Tualatin.	Bus or transit services	64%	49%	68%	61%	57%
	Please rate how important, if at all, you think it is for the Tualatin community to focus on each of the following in the coming two years.	Overall quality of the transportation system				85%	80%
Safety	Please rate each of the following characteristics as they relate to Tualatin as a whole.	Overall feeling of safety			91%	86%	87%
	Please rate how safe or unsafe you feel:	In your neighborhood during the day	96%	96%	97%	97%	94%
		In Tualatin's downtown/commercial area during the day	94%	94%	93%	95%	92%
		From property crime	70%	74%		83%	80%
		From violent crime	89%	87%		90%	91%
		From fire, flood, or other natural disaster				84%	86%
	Please rate the quality of each of the following services in Tualatin.	Police/Sheriff services	87%	83%	87%	87%	84%
		Crime prevention	87% 83% 87% 87% 84	82%			
		Animal control	63%	72%	77%	83%	74%
		Ambulance or emergency medical services	94%	92%	91%	94%	87%
		Fire services	95%	93%	95%	94%	90%
		Fire prevention and education	79%	80%	84%	82%	75%
	Please rate how important, if at all,	Emergency preparedness	44%	49%	56%	71%	73%
	you think it is for the Tualatin community to focus on each of the following in the coming two years.	Overall feeling of safety			90%	89%	90%

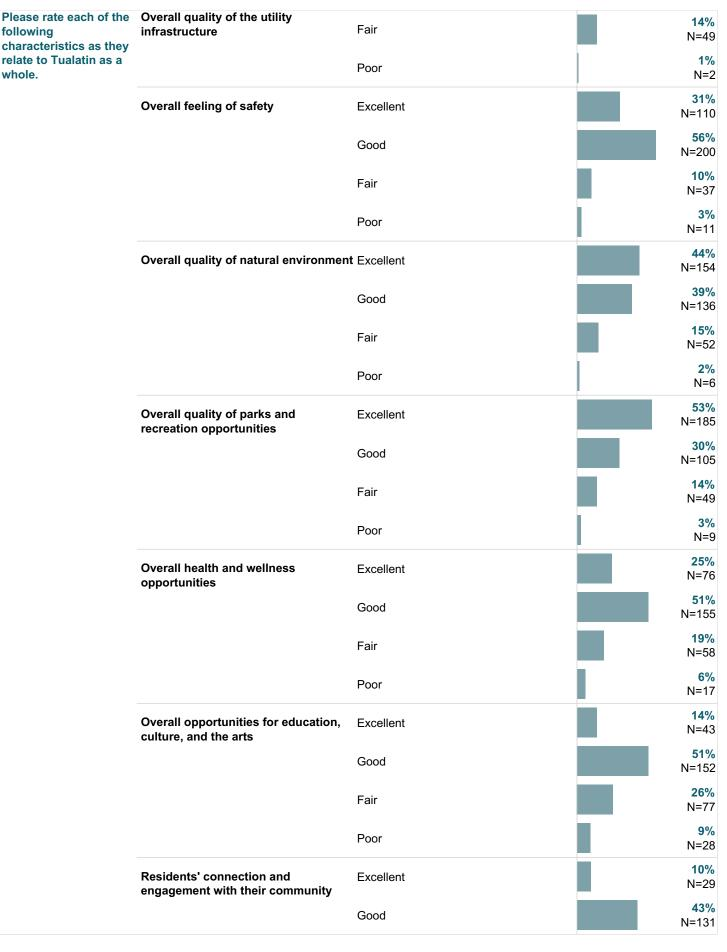
## **Complete Set of Frequencies**

This dashboard contains a complete set of responses to each question on the survey. By default, "don't know" responses are excluded, but may be added to the table using the response filter to the right. In some tables, the percentages may not sum to 100%; this is either because the question permitted the respondent to "choose all that apply", or for a question that asked the respondent to select one answer, it is due to the customary practice of rounding values to the nearest whole number.



Please rate each of the following aspects of quality of life in	Tualatin as a place to retire	Fair	28% N=74
Tualatin.		Poor	10% N=26
	The overall quality of life	Excellent	28% N=99
		Good	61% N=215
		Fair	9% N=33
		Poor	1% N=5
	Sense of community	Excellent	<b>16%</b> N=56
		Good	<b>44</b> % N=149
		Fair	<b>29</b> % N=97
		Poor	11% N=39
Please rate each of the following	Overall economic health	Excellent	17% N=49
characteristics as they relate to Tualatin as a		Good	61% N=177
whole.		Fair	<b>20</b> % N=57
		Poor	3% N=8
	Overall quality of the transportation system	Excellent	14% N=48
		Good	<b>44</b> % N=145
		Fair	32% N=106
		Poor	10% N=32
	Overall design or layout of residential and commercial areas	Excellent	9% N=34
		Good	49% N=174
		Fair	31% N=111
		Poor	11% N=38
	Overall quality of the utility infrastructure	Excellent	28% N=97
		Good	<b>57%</b> N=194

following characteristics as they relate to Tualatin as a whole.



Please rate each of the following	Residents' connection and engagement with their community	Fair	35% N=100
characteristics as they relate to Tualatin as a	,	Descri	N=108
whole.		Poor	N=39
Please indicate how likely or unlikely you	Recommend living in Tualatin to someone who asks	Very likely	51% N=182
are to do each of the following.		Somewhat likely	38% N=136
		Somewhat unlikely	6% N=22
		Very unlikely	4% N=16
	Remain in Tualatin for the next five years	Very likely	61% N=210
		Somewhat likely	19% N=64
		Somewhat unlikely	9% N=31
		Very unlikely	12% N=40
Please rate how safe or unsafe you feel:	In your neighborhood during the day	Very safe	<b>78%</b> N=280
		Somewhat safe	<b>16%</b> N=56
		Neither safe nor unsafe	2% N=8
		Somewhat unsafe	4% N=14
		Very unsafe	0% N=1
	In Tualatin's downtown/commercial area during the day	Very safe	63% N=222
		Somewhat safe	29% N=101
		Neither safe nor unsafe	5% N=19
		Somewhat unsafe	2% N=6
		Very unsafe	0% N=1
	From property crime	Very safe	31% N=110
		Somewhat safe	49% N=171
		Neither safe nor unsafe	7% N=24
		Somewhat unsafe	10% N=36

Please rate how safe or unsafe you feel:	From property crime	Very unsafe	<b>2%</b> N=9
	From violent crime	Very safe	58% N=202
		Somewhat safe	34% N=117
		Neither safe nor unsafe	4% N=12
		Somewhat unsafe	<b>2%</b> N=9
		Very unsafe	3% N=9
	From fire, flood, or other natural disaster	Very safe	<b>43</b> % N=150
		Somewhat safe	<b>43</b> % N=149
		Neither safe nor unsafe	11% N=38
		Somewhat unsafe	2% N=7
		Very unsafe	1% N=4
feel the Tualatin	Making all residents feel welcome	Excellent	<b>26%</b> N=81
community does at each of the following.		Good	51% N=161
		Fair	22% N=68
		Poor	1% N=4
	Attracting people from diverse backgrounds	Excellent	28% N=78
		Good	32% N=87
		Fair	27% N=73
		Poor	13% N=36
	Valuing/respecting residents from diverse backgrounds	Excellent	29% N=81
		Good	41% N=114
		Fair	24% N=68
		Poor	6% N=17
	Taking care of vulnerable residents	Excellent	<b>20</b> % N=42

Please rate the job you feel the Tualatin	Taking care of vulnerable residents	Good	<b>37%</b> N=79
community does at each of the following.		Foir	39%
		Fair	N=82
		Poor	5% N=10
following in the Tualatin	Overall quality of business and service establishments	Excellent	19% N=69
community.		Good	53% N=189
		Fair	<b>22</b> % N=79
		Poor	6% N=20
	Variety of business and service establishments	Excellent	18% N=63
		Good	32% N=113
		Fair	<b>40</b> % N=142
		Poor	11% N=40
	Vibrancy of downtown/commercial area	Excellent	9% N=32
		Good	26% N=90
		Fair	<b>46</b> % N=158
		Poor	18% N=63
	Employment opportunities	Excellent	18% N=40
		Good	36% N=81
		Fair	34% N=76
		Poor	12% N=26
	Shopping opportunities	Excellent	21% N=76
		Good	38% N=135
		Fair	31% N=109
		Poor	10% N=36
	Cost of living	Excellent	3% N=9

Please rate each of the following in the Tualatin community.	Cost of living	Good	33% N=118
,		Fair	<b>46%</b> N=165
		Poor	18% N=63
	Overall image or reputation	Excellent	<b>24</b> % N=82
		Good	<b>56%</b> N=187
		Fair	<b>18</b> % N=59
		Poor	3% N=9
Please also rate each of the following in the	Traffic flow on major streets	Excellent	5% N=17
Tualatin community.		Good	<b>22</b> % N=79
		Fair	<b>39</b> % N=138
		Poor	<b>34%</b> N=119
	Ease of public parking	Excellent	<b>26%</b> N=90
		Good	<b>50</b> % N=172
		Fair	<b>18</b> % N=61
		Poor	6% N=20
	Ease of travel by car	Excellent	<b>22%</b> N=76
		Good	<b>40</b> % N=139
		Fair	30% N=104
		Poor	<b>8%</b> N=28
	Ease of travel by public transportation	Excellent	15% N=27
		Good	<b>29</b> % N=53
		Fair	<b>27%</b> N=49
		Poor	<b>30%</b> N=54
	Ease of travel by bicycle	Excellent	21% N=50

Fair		Ease of travel by bicycle		37%
Fair	the following in the Tualatin community.		Good	
Poor   N=34   Second   Secon	·		Fair	
Excelent   N=104   43%   N=152			Poor	
Fair		Ease of walking	Excellent	
Poor   N=77   S5%   N=18			Good	
N=18			Fair	
Second   S			Poor	
Fair		Well-planned residential growth	Excellent	
Poor			Good	
Well-planned commercial growth   Excellent   13%   N=31			Fair	
Second   S			Poor	
Fair   38%   N=91		Well-planned commercial growth	Excellent	
Poor   18%   N=44			Good	
N=44   Well-designed neighborhoods   Excellent   13%   N=41			Fair	
Good  Fair  Poor  Preservation of the historical or cultural character of the community  Good  Fair  Poor  Poor  Excellent  Good  Fair  Poor  Po			Poor	
Fair Poor Preservation of the historical or cultural character of the community  Good Fair Poor  Excellent Good Fair Poor  Poor  Poor  Fair Poor  Poor		Well-designed neighborhoods	Excellent	
Preservation of the historical or cultural character of the community  Fair  Poor  Excellent  Good  Fair  Poor  Poor  Poor  Poor  Poor  Poor  Public places where people want to  Excellent  Sevellent  Poor  Poor  Poor  Poor  Public places where people want to  Excellent  Poor  Poor  Poor  Poor  Poor  Poor  Poor  Poor  Poor  Public places where people want to  Excellent  Poor			Good	
Preservation of the historical or cultural character of the community  Good  Fair  Poor  Poor  N=34  25% N=62  44% N=109  Fair  Poor  Poor			Fair	
Freservation of the historical or cultural character of the community  Good  Fair  Poor  Public places where people want to  Excellent  N=62  44% N=109  Poor  Poor  Sycellent  Excellent  Sycellent  Excellent  Sycellent  Excellent  N=62  28% N=70  28% N=70  Excellent  Excellent  Excellent  Sycellent  Excellent			Poor	
Good   44%   N=109			Excellent	
Poor N=70  Poor N=9  Public places where people want to Excellent 23%		_	Good	
Public places where people want to  Excellent  23%			Fair	
· · · · · · · · · · · · · · · · · · ·			Poor	
			Excellent	

Please also rate each of the following in the Tualatin community.	Public places where people want to spend time	Good	N	<b>45%</b> I=153
rualatin community.		Fair		<b>23%</b> N=79
		Poor		<b>9%</b> N=31
	Variety of housing options	Excellent		<b>21%</b> N=64
		Good		<b>29%</b> N=88
		Fair	N	<b>34%</b> I=106
		Poor		<b>16%</b> N=50
	Availability of affordable quality housing	Excellent		<b>11%</b> N=28
		Good		<b>14%</b> N=36
		Fair		<b>29%</b> N=75
		Poor	N	<b>46%</b> I=119
	Overall quality of new development	Excellent		<b>12%</b> N=32
		Good		<b>36%</b> N=98
		Fair		<b>33%</b> N=89
		Poor		<b>20%</b> N=54
	Overall appearance	Excellent		<b>28%</b> N=99
		Good	N	<b>50%</b> I=177
		Fair		<b>21%</b> N=76
		Poor		1% N=5
	Cleanliness	Excellent	N	<b>33%</b> I=117
		Good	N	<b>54%</b> I=192
		Fair		<b>13%</b> N=46
		Poor		1% N=2
	Water resources	Excellent	N	33% I=111

Please also rate each of	Water resources		400/
the following in the Tualatin community.		Good	<b>43</b> % N=147
		Fair	17% N=58
		Poor	7% N=23
	Air quality	Excellent	<b>32</b> % N=113
		Good	<b>58%</b> N=202
		Fair	10% N=33
	Availability of paths and walking trails	Excellent	<b>44</b> % N=154
		Good	<b>38</b> % N=134
		Fair	14% N=49
		Poor	3% N=11
	Fitness opportunities	Excellent	38% N=126
		Good	<b>42</b> % N=141
		Fair	14% N=46
		Poor	6% N=21
	Recreational opportunities	Excellent	<b>29</b> % N=98
		Good	<b>42</b> % N=143
		Fair	23% N=79
		Poor	6% N=20
	Availability of affordable quality food	Excellent	<b>16%</b> N=54
		Good	35% N=122
		Fair	<b>40</b> % N=138
		Poor	10% N=34
	Availability of affordable quality health care	Excellent	23% N=68
		Good	<b>40</b> % N=117

Please also rate each of the following in the Tualatin community.	Availability of affordable quality health care	Fair	28% N=84
		Poor	9% N=26
	Availability of preventive health services	Excellent	25% N=64
		Good	43% N=112
		Fair	22% N=56
		Poor	11% N=27
	Availability of affordable quality mental health care	Excellent	17% N=29
		Good	29% N=48
		Fair	<b>27</b> % N=45
		Poor	27% N=44
	Opportunities to attend cultural/arts/music activities	Excellent	13% N=40
		Good	39% N=118
		Fair	35% N=107
		Poor	12% N=38
	Community support for the arts	Excellent	15% N=42
		Good	<b>46%</b> N=123
		Fair	31% N=83
		Poor	8% N=23
	Availability of affordable quality childcare/preschool	Excellent	<b>18</b> % N=25
	·	Good	31% N=42
		Fair	<b>28</b> % N=39
		Poor	<b>22</b> % N=31
	K-12 education	Excellent	29% N=61
		Good	43% N=88

Please also rate each of the following in the	K-12 education	Fair	16% N=33
Tualatin community.		Poor	12% N=26
	Adult educational opportunities	Excellent	15% N=25
		Good	<b>30</b> % N=49
		Fair	<b>41%</b> N=69
		Poor	14% N=23
	Sense of civic/community pride	Excellent	13% N=39
		Good	<b>45</b> % N=128
		Fair	<b>32</b> % N=92
		Poor	10% N=28
	Neighborliness of residents	Excellent	19% N=65
		Good	<b>43</b> % N=148
		Fair	31% N=105
		Poor	7% N=24
	Opportunities to participate in social events and activities	Excellent	15% N=45
		Good	<b>44%</b> N=131
		Fair	<b>30</b> % N=87
		Poor	11% N=32
	Opportunities to attend special events and festivals	Excellent	18% N=55
		Good	<b>42</b> % N=130
		Fair	33% N=103
		Poor	7% N=23
	Opportunities to volunteer	Excellent	24% N=55
		Good	<b>39</b> % N=92

Please also rate each of the following in the Tualatin community.	Opportunities to volunteer	Fair	<b>31</b> % N=73
		Poor	6% N=13
	Opportunities to participate in community matters	Excellent	<b>20</b> % N=49
		Good	44% N=107
		Fair	28% N=68
		Poor	7% N=18
	Openness and acceptance of the community toward people of diverse	Excellent	19% N=51
	backgrounds	Good	<b>52%</b> N=138
		Fair	<b>26%</b> N=68
		Poor	3% N=9
Please indicate whether or not you have done	Contacted the City of Tualatin for help or information	No	<b>69%</b> N=246
each of the following in the last 12 months.		Yes	31% N=112
	Contacted Tualatin elected officials to express your opinion	) No	89% N=317
		Yes	11% N=39
	Attended a local public meeting	No	83% N=299
		Yes	17% N=60
	Watched a local public meeting	No	89% N=321
		Yes	11% N=38
	Volunteered your time to some group/activity	No	74% N=266
		Yes	<b>26</b> % N=92
	Campaigned or advocated for a local issue, cause, or candidate	No	<b>93</b> % N=331
		Yes	7% N=26
	Voted in your most recent local election	No	23% N=82
		Yes	77% N=272

Please indicate whether or not you have done each of the following in	Used public transportation instead of driving	No	69% N=246
the last 12 months.		Yes	31% N=112
	Carpooled with other adults or children instead of driving alone	No	45% N=161
		Yes	55% N=198
	Walked or biked instead of driving	No	23% N=81
		Yes	77% N=278
of each of the following	Public information services	Excellent	22% N=58
services in Tualatin.		Good	<b>54%</b> N=144
		Fair	21% N=56
		Poor	3% N=7
	Economic development	Excellent	13% N=31
		Good	48% N=112
		Fair	33% N=77
		Poor	6% N=15
	Traffic enforcement	Excellent	15% N=48
		Good	<b>56</b> % N=175
		Fair	18% N=56
		Poor	11% N=33
	Traffic signal timing	Excellent	12% N=42
		Good	43% N=150
		Fair	29% N=104
		Poor	<b>16%</b> N=56
	Street repair	Excellent	14% N=48
		Good	<b>54%</b> N=190

Please rate the quality of each of the following services in Tualatin.

Street repair	Fair	<b>25</b> % N=89
	Poor	7% N=25
Street cleaning	Excellent	37% N=127
	Good	<b>51%</b> N=175
	Fair	12% N=42
	Poor	0% N=2
Street lighting	Excellent	<b>27%</b> N=96
	Good	<b>53%</b> N=189
	Fair	19% N=67
	Poor	1% N=3
Snow removal	Excellent	16% N=43
	Good	<b>40%</b> N=104
	Fair	<b>34%</b> N=87
	Poor	10% N=26
Sidewalk maintenance	Excellent	21% N=74
	Good	<b>57%</b> N=196
	Fair	<b>16%</b> N=56
	Poor	5% N=18
Bus or transit services	Excellent	<b>16%</b> N=33
	Good	<b>41%</b> N=87
	Fair	<b>32</b> % N=67
	Poor	11% N=23
Land use, planning and zoning	Excellent	9% N=20
	Good	<b>38%</b> N=86

Please rate the quality of each of the following services in Tualatin.	Land use, planning and zoning	Fair	31% N=70
		Poor	22% N=49
	Code enforcement	Excellent	13% N=27
		Good	46% N=100
		Fair	<b>24</b> % N=53
		Poor	17% N=37
	Affordable high-speed internet access	Excellent	19% N=61
		Good	46% N=148
		Fair	21% N=68
		Poor	13% N=42
	Garbage collection	Excellent	<b>45</b> % N=153
		Good	<b>45</b> % N=152
		Fair	9% N=32
		Poor	1% N=2
	Drinking water	Excellent	<b>48</b> % N=170
		Good	45% N=158
		Fair	7% N=24
		Poor	1% N=2
	Sewer services	Excellent	41% N=134
		Good	<b>52</b> % N=169
		Fair	7% N=24
	Storm water management	Excellent	35% N=109
		Good	55% N=170
		Fair	9% N=29

Please rate the quality of each of the following services in Tualatin.

Power (electric and/or gas) utility Excellent	1% N=2 37%
Power (electric and/or gas) utility Excellent	
	131
	<b>50%</b> =172
	13%  =44
Poor	<b>0%</b> N=1
	<b>29%</b> I=96
	<b>50%</b> =164
	<b>18%</b> I=59
Poor	<b>4%</b> l=12
	<b>33%</b> =101
	<b>51%</b> =156
	1 <b>2%</b> l=37
Poor	<b>4%</b> l=12
	<b>20%</b> I=56
	<b>62%</b> =172
Fair N	14% I=38
Poor	<b>5%</b> l=13
	22% I=47
	<b>52%</b> =110
	<b>23%</b> I=48
Poor	<b>3%</b> N=7
	<b>34%</b> I=67
	<b>53%</b> =104
	1 <b>3%</b> I=25

Please rate the quality of each of the following services in Tualatin.

Ambulance or emergency medical services	Poor	0% N=1
Fire services	Excellent	<b>47</b> % N=108
	Good	<b>43</b> % N=99
	Fair	7% N=17
	Poor	2% N=5
Fire prevention and education	Excellent	<b>32</b> % N=68
	Good	43% N=91
	Fair	18% N=38
	Poor	7% N=15
Emergency preparedness	Excellent	21% N=49
	Good	<b>52</b> % N=123
	Fair	19% N=44
	Poor	8% N=20
Preservation of natural areas	Excellent	27% N=84
	Good	46% N=142
	Fair	16% N=48
	Poor	11% N=34
Tualatin open space	Excellent	23% N=73
	Good	49% N=157
	Fair	<b>22</b> % N=69
	Poor	6% N=20
Recycling	Excellent	31% N=103
	Good	<b>54%</b> N=182
	Fair	11% N=37

Recycling		5%
	Poor	N=16
Yard waste pick-up	Excellent	36% N=91
	Good	48% N=122
	Fair	12% N=30
	Poor	4% N=10
City parks	Excellent	36% N=126
	Good	50% N=177
	Fair	10% N=34
	Poor	4% N=14
Recreation programs or classes	Excellent	<b>25</b> % N=53
	Good	47% N=100
	Fair	18% N=38
	Poor	10% N=22
Recreation centers or facilities	Excellent	<b>22</b> % N=53
	Good	<b>51%</b> N=121
	Fair	13% N=32
	Poor	13% N=32
Health services	Excellent	<b>24</b> % N=62
	Good	53% N=137
	Fair	20% N=51
	Poor	3% N=7
Public library services	Excellent	<b>54</b> % N=165
	Good	37% N=114
	Fair	6% N=19

Please rate the quality of each of the following services in Tualatin.	Public library services	Poor	2% N=7
	Overall customer service by Tualatin employees	Excellent	<b>34</b> % N=94
		Good	<b>51%</b> N=143
		Fair	13% N=36
		Poor	2% N=5
Please rate the following categories of	The value of services for the taxes paid to Tualatin	Excellent	<b>16%</b> N=45
Tualatin government performance.		Good	51% N=147
		Fair	<b>26%</b> N=74
		Poor	7% N=20
	The overall direction that Tualatin is taking	Excellent	17% N=52
		Good	55% N=168
		Fair	<b>22%</b> N=66
		Poor	6% N=20
	The job Tualatin government does at welcoming resident involvement	Excellent	<b>20%</b> N=51
		Good	<b>43</b> % N=110
		Fair	<b>26%</b> N=67
		Poor	11% N=27
	Overall confidence in Tualatin government	Excellent	13% N=40
		Good	<b>52</b> % N=159
		Fair	<b>30%</b> N=92
		Poor	5% N=16
	Generally acting in the best interest of the community	Excellent	15% N=44
		Good	57% N=166
		Fair	<b>20</b> % N=58

Please rate the following categories of Tualatin government	Generally acting in the best interest of the community	Poor	9% N=26
performance.	Being honest	Excellent	15% N=33
		Good	63% N=140
		Fair	19% N=42
		Poor	3% N=8
	Being open and transparent to the public	Excellent	13% N=32
		Good	58% N=138
		Fair	18% N=42
		Poor	11% N=25
	Informing residents about issues facing the community	Excellent	13% N=36
		Good	<b>50%</b> N=139
		Fair	26% N=71
		Poor	11% N=29
	Treating all residents fairly	Excellent	22% N=49
		Good	59% N=130
		Fair	17% N=37
		Poor	2% N=5
	Treating residents with respect	Excellent	25% N=60
		Good	60% N=147
		Fair	12% N=30
		Poor	3% N=6
Overall, how would you rate the quality of the	The City of Tualatin	Excellent	21% N=67
services provided by each of the following?		Good	61% N=196
		Fair	17% N=56

Overall, how would you rate the quality of the services provided by each of the following?	The City of Tualatin	Poor	1% N=4
	The Federal Government	Excellent	6% N=18
		Good	35% N=107
		Fair	32% N=98
		Poor	27% N=83
Please rate how important, if at all, you	Overall economic health	Essential	39% N=136
think it is for the Tualatin community to		Very important	46% N=162
focus on each of the following in the coming two years.		Somewhat important	14% N=48
		Not at all important	1% N=3
	Overall quality of the transportation system	Essential	33% N=118
	•	Very important	47% N=165
		Somewhat important	15% N=54
		Not at all important	5% N=18
	Overall design or layout of residential and commercial areas	Essential	33% N=117
		Very important	44% N=158
		Somewhat important	20% N=71
		Not at all important	3% N=10
	Overall quality of the utility infrastructure	Essential	<b>42</b> % N=148
		Very important	<b>42</b> % N=149
		Somewhat important	15% N=51
		Not at all important	1% N=4
	Overall feeling of safety	Essential	50% N=175
		Very important	40% N=142
		Somewhat important	8% N=28

Please rate how important, if at all, you think it is for the Tualatin community to focus on each of the following in the coming two years.

Overall feeling of safety		2%
	Not at all important	N=6
Overall quality of natural environment Essential		40% N=138
	Very important	48% N=166
	Somewhat important	11% N=37
	Not at all important	2% N=7
Overall quality of parks and recreation opportunities	Essential	33% N=118
	Very important	<b>49</b> % N=173
	Somewhat important	18% N=62
	Not at all important	0% N=
Overall health and wellness opportunities	Essential	<b>30</b> % N=104
•	Very important	<b>42</b> % N=147
	Somewhat important	<b>28%</b> N=97
	Not at all important	1% N=4
Overall opportunities for education, culture, and the arts	Essential	<b>26%</b> N=90
,	Very important	<b>43</b> % N=148
	Somewhat important	<b>30</b> % N=105
	Not at all important	1% N=5
Residents' connection and engagement with their community	Essential	22% N=77
	Very important	<b>47</b> % N=165
	Somewhat important	<b>30</b> % N=107
	Not at all important	1% N=3
City website (www.tualatinoregon.gov)	Major source	<b>65%</b> N=230
	Minor source	<b>29%</b> N=102
	Not a source	7% N=24

Please indicate how much of a source, if at all, you consider each of the following to be for obtaining information about the City of Tualatin government and its activities, events, and services.

Please indicate how **52%** Local media outlets (Tualatin Times, Major source much of a source, if at N=185 Tualatin Life, local television stations) all, you consider each of the following to be 40% Minor source for obtaining N=140 information about the 8% City of Tualatin Not a source N = 30government and its activities, events, and 33% City e-newsletter Tualatin Today Major source services. N=117 41% Minor source N=143 26% Not a source N=92 22% **Talking with City officials** Major source N=78 32% Minor source N=112 46% Not a source N=165 27% City Council or other public meetings Major source N=94 37% Minor source N=131 37% Not a source N=130 30% City communications via social Major source N=107 media (Facebook, Twitter, Nextdoor, etc.) 39% Minor source N=138 32% Not a source N=113 33% Word-of-mouth Major source N=117 46% Minor source N=162 21% Not a source N=74 62% Please indicate the Allow a food cart or truck on Strongly support N=213 extent to which you temporary basis (less than 24 hours) would support or in the downtown area 24% Somewhat support oppose the following N=83 changes to Tualatin's **7**% code regarding the Somewhat oppose N=24 operation of mobile food units (e.g., food 6% carts or trucks)? Strongly oppose N=22 53% Allow a food cart or truck on a Strongly support N=181 permanent basis (more than 24

Somewhat support

21%

N=71

hours) in the downtown area

Please indicate the extent to which you would support or	Allow a food cart or truck on a permanent basis (more than 24 hours) in the downtown area	Somewhat oppose	17% N=57
oppose the following changes to Tualatin's		Strongly oppose	10% N=33
code regarding the operation of mobile food units (e.g., food	Allow a food cart "pod" (a group of multiple food carts or trucks) in the	Strongly support	66% N=228
carts or trucks)?	downtown area	Somewhat support	17% N=60
		Somewhat oppose	9% N=31
		Strongly oppose	8% N=26
	Allow a food cart "pod" (a group of multiple food carts or trucks) in the	Strongly support	66% N=221
	commercial/industrial areas outside of downtown	Somewhat support	<b>24</b> % N=81
		Somewhat oppose	5% N=17
		Strongly oppose	5% N=18
In general, how many times do you:	Access the internet from your home	Several times a day	<b>85</b> % N=299
·		Once a day	4% N=16
		A few times a week	5% N=18
		Every few weeks	2% N=8
		Less often or never	3% N=11
	Access the internet from your cell phone	Several times a day	<b>90</b> % N=316
		Once a day	3% N=12
		A few times a week	1% N=4
		Every few weeks	3% N=10
		Less often or never	3% N=10
	Visit social media sites	Several times a day	<b>50%</b> N=176
		Once a day	15% N=51
		A few times a week	10% N=34
		Every few weeks	6% N=22

In general, how many times do you:	Visit social media sites	Less often or never	19% N=66
	Use or check email	Several times a day	<b>78%</b> N=275
		Once a day	14% N=51
		A few times a week	5% N=16
		Every few weeks	2% N=7
		Less often or never	1% N=3
	Share your opinions online	Several times a day	10% N=36
		Once a day	7% N=25
		A few times a week	11% N=38
		Every few weeks	20% N=71
		Less often or never	51% N=178
	Shop online	Several times a day	<b>12%</b> N=43
		Once a day	6% N=20
		A few times a week	41% N=143
		Every few weeks	30% N=104
		Less often or never	11% N=39
	Please rate your overall health.	Excellent	31% N=109
		Very good	37% N=131
		Good	28% N=99
		Fair	4% N=16
		Poor	0% N=1
	What impact, if any, do you think the economy will have on your family income in the next 6 months? Do you think the impact will be:	Very positive	3% N=12
		Somewhat positive	17% N=62
		Neutral	50% N=178

What impact, if any, do you think the economy will have on your family income in the next 6 months? Do you	Somewhat negative	21% N=75
think the impact will be:	Very negative	8% N=28
How many years have you lived in Tualatin?	Less than 2 years	18% N=65
	2-5 years	23% N=81
	6-10 years	20% N=71
	11-20 years	17% N=61
	More than 20 years	22% N=80
Which best describes the building you live in?	Single-family detached home	<b>51</b> % N=182
	Townhouse or duplex (may share walls but no units above or below you)	8% N=28
	Condominium or apartment (have units above or below you)	41% N=147
	Mobile home	0% N=1
	Other	0% N=1
Do you rent or own your home?	Rent	45% N=163
	Own	<b>55</b> % N=195
About how much is your monthly housing cost for the place you live	Less than \$300	0% N=1
(including rent, mortgage payment, property tax, property insurance and	\$300 to \$599	4% N=13
homeowners' association (HOA) fees)?	\$600 to \$999	5% N=17
	\$1,000 to \$1,499	15% N=53
	\$1,500 to \$2,499	<b>48</b> % N=168
	\$2,500 to \$3,999	23% N=82
	\$4,000 to \$6,999	5% N=16
	\$10,000 or more	0% N=1
Do any children 17 or under live in your household?	No	66% N=236
• • • • • • • • • • • • • • • • • • • •	Yes	34% N=121

Are you or any other members of your household aged 65 or older?	No	<b>76%</b> N=271
	Yes	24% N=87
How much do you anticipate your household's total income before	Less than \$25,000	<b>4</b> % N=14
taxes will be for the current year? (Please include in your total income money from all sources for all	\$25,000 to \$49,999	11% N=36
persons living in your household.)	\$50,000 to \$74,999	23% N=77
	\$75,000 to \$99,999	10% N=33
	\$100,000 to \$149,999	17% N=57
	\$150,000 to \$199,999	18% N=61
	\$200,000 to \$299,999	9% N=30
	\$300,000 or more	9% N=31
Are you of Hispanic, Latino/a/x, or Spanish origin?	No, not of Hispanic, Latino/a/x, or Spanish origin	81% N=288
·	Yes, I consider myself to be of Hispanic, Latino/a/x, or Spanish origin	19% N=67
What is your race? (Mark one or more races to indicate what race you	American Indian or Alaska Native	7% N=23
consider yourself to be.)	Asian	7% N=26
	Black or African American	5% N=16
	Native Hawaiian or Other Pacific Islander	3% N=10
	White	<b>84</b> % N=293
	A race not listed	12% N=40
In which category is your age?	18-24 years	2% N=8
	25-34 years	<b>27</b> % N=97
	35-44 years	14% N=51
	45-54 years	<b>25%</b> N=90
	55-64 years	10% N=35
	65-74 years	13% N=45

In which category is your age?	75 years or older	8% N=29
What is your gender?	Woman	<b>51%</b> N=179
	Man	49% N=172
	Identify in another way	1% N=3
If you identify in another way, how would you describe your gender?	Agender/I don't identify with any gender	51% N=2
, , ,	Genderqueer/gender fluid	14% N=
	Non-binary	18% N=1
	Identify in another way	18% N=1

## **Methods (open participation)**



As part of its participation in The National Community Survey™ (The NCS™), the City of Tualatin conducted a survey of 359 residents. Survey invitations were mailed to randomly selected households and data were collected from September 1st, 2023 to November 12th, 2023. The results from this main survey effort represent the most robust estimate of your residents' opinions.

After the above data collection period was underway, a link to an online open participation survey was publicized by the City of Tualatin. The open participation survey was identical to the probability sample survey with two small updates; it included a map at the beginning asking where the respondent lives and also a question about where they heard about the survey. The open participation survey was open to all city residents and became available on October 29th, 2023. The survey remained open for 2 weeks and there were 161 responses.

The open participation survey data were not collected through a random sample and it is unknown who in the community was aware of the survey; therefore, a level of confidence in the representativeness of the sample cannot be estimated. However, to reduce bias where possible, these data were statistically weighted to match the demographic characteristics of the 2020 Census and 2022 American Community Survey estimates for adults in the City of Tualatin. The characteristics used for weighting were age, sex, race, Hispanic origin, housing type, housing tenure, and area. No adjustments were made for design effects. Weights were calculated using an iterative, multiplicative raking model known as the ANES Weighting Algorithm.<sup>19</sup> The results of the weighting scheme for the open participation survey are presented in the following table.

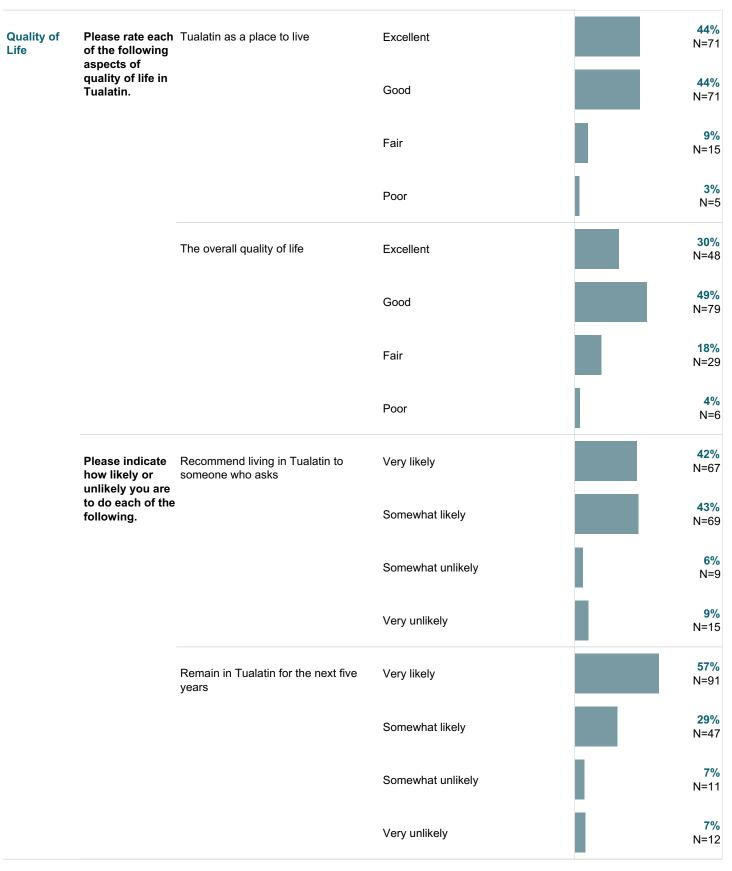
		Unweighted	Weighted	Target <sup>20</sup>
Age	18-34	8%	29%	29%
	35-54	45%	39%	40%
	55+	47%	33%	31%
Area	Area 1	18%	25%	26%
	Area 2	19%	40%	39%
	Area 3	63%	35%	35%
Hispanic	No, not of Hispanic, Latino/a/x, or Spanish origin	95%	81%	81%
origin	Yes, I consider myself to be of Hispanic, Latino/a/x,	5%	19%	19%
Housing	Own	89%	56%	54%
tenure	Rent	11%	44%	46%
Housing	Attached	13%	47%	49%
type	Detached	87%	53%	51%
Race &	Not white alone	11%	29%	30%
Hispanic or	White alone, not Hispanic or Latino	89%	71%	70%
Sex	Man	32%	48%	49%
	Woman	68%	52%	51%
Sex/age	Man 18-34	3%	13%	14%
	Man 35-54	12%	20%	20%
	Man 55+	17%	15%	15%
	Woman 18-34	5%	14%	15%
	Woman 35-54	34%	21%	20%
	Woman 55+	29%	17%	16%

<sup>19.</sup> Pasek, J. (2014). ANES Weighting Algorithm. Retrieved from https://surveyinsights.org/wp-content/uploads/2014/07/Full-anesrake-paper.pdf

<sup>20.</sup> Targets come from the 2020 Census and 2022 American Community Survey.

## **Open Participation Survey Results**

This dashboard contains a complete set of responses to each question on the open participation survey. By default, "don't know" responses are excluded, but may be added to the table using the response filter to the right. In some tables, the percentages may not sum to 100%; this is either because the question permitted the respondent to "choose all that apply", or for a question that asked the respondent to select one answer, it is due to the customary practice of rounding values to the nearest whole number.



Quality of Life	of the following	Overall image or reputation	Excellent	21% N=33
	in the Tualatin community.		Good	50% N=78
			Fair	21% N=33
			Poor	7% N=11
Governance	Please rate the quality of each of the following	Public information services	Excellent	22% N=27
	services in Tualatin.		Good	47% N=59
			Fair	24% N=30
			Poor	7% N=9
		Overall customer service by Tualatin employees	Excellent	37% N=54
			Good	51% N=75
			Fair	5% N=7
			Poor	6% N=9
	Please rate the following categories of	The value of services for the taxes paid to Tualatin	Excellent	28% N=34
Tualatin government performance.		Good	24% N=29	
			Fair	31% N=37
			Poor	16% N=19
		The overall direction that Tualatin is taking	Excellent	24% N=32
			Good	44% N=60
		•	Fair	

Governance	Please rate the following categories of Tualatin	The overall direction that Tualatin is taking	Fair	19% N=26
	government performance.		Poor	13% N=18
		The job Tualatin government does at welcoming resident involvement	Excellent	13% N=16
			Good	<b>50%</b> N=62
			Fair	29% N=36
			Poor	8% N=10
		Overall confidence in Tualatin government	Excellent	21% N=27
			Good	46% N=61
			Fair	21% N=28
			Poor	12% N=16
		Generally acting in the best interest of the community	Excellent	21% N=28
			Good	<b>47</b> % N=62
			Fair	<b>20</b> % N=27
			Poor	11% N=15
		Being honest	Excellent	22% N=29
			Good	52% N=70
			Fair	15% N=20
			Poor	11% N=15

## Please rate the Governance 18% following Being open and transparent to the Excellent categories of N=24 public **Tualatin** government 51% performance. Good N=68 15% Fair N=20 16% Poor N=21 22% Informing residents about issues facing Excellent N=32 the community 38% Good N=55 25% Fair N=36 16% Poor N=23 32% Treating all residents fairly Excellent N=40 37% Good N=46 23% Fair N=29 8% Poor N=10 31% Treating residents with respect Excellent N=40 48% Good N=62 13% Fair N=17 8% Poor N=10 Overall, how 25% would you rate The City of Tualatin Excellent N=36 the quality of the services

Good

54%

N=79

provided by

each of the

following?

Governance	Overall, how would you rate the quality of the services	The City of Tualatin	Fair	16% N=24
	provided by each of the following?		Poor	5% N=7
		The Federal Government	Excellent	4% N=5
			Good	26% N=33
			Fair	29% N=38
			Poor	40% N=52
Economy	Please rate each of the following aspects of	Tualatin as a place to work	Excellent	30% N=33
	quality of life in Tualatin.		Good	32% N=35
			Fair	21% N=23
			Poor	16% N=18
		Tualatin as a place to visit	Excellent	8% N=12
			Good	34% N=53
			Fair	43% N=68
			Poor	16% N=25
	of the following	Overall economic health	Excellent	21% N=28
	characteristics as they relate to Tualatin as a whole.		Good	<b>50%</b> N=66
			Fair	18% N=24
			Poor	10% N=13

## **Economy**

in the Tualatin community.

11% Please rate each Overall quality of business and service Excellent N=18 of the following establishments **52**% Good N=83 27% Fair N=43 10% Poor N=17 16% Variety of business and service Excellent N=25 establishments 26% Good N=42 35% Fair N=57 22% Poor N=36 7% Vibrancy of downtown/commercial Excellent N=11 area 23% Good N=36 44% Fair N=68 26% Poor N=40 15% **Employment opportunities** Excellent N=19 21% Good N=26 35% Fair N=42 28% Poor N=34 14% Shopping opportunities Excellent N=22 28% Good N=45

Economy	Please rate each of the following in the Tualatin community.	Shopping opportunities	Fair	40% N=64
			Poor	19% N=30
		Cost of living	Excellent	5% N=7
			Good	<b>38</b> % N=59
			Fair	29% N=45
			Poor	27% N=43
	Please rate the quality of each	Economic development	Excellent	12% N=13
	of the following services in Tualatin.		Good	<b>42</b> % N=49
			Fair	<b>28</b> % N=32
			Poor	18% N=21
	Please rate how important, if at all, you think it is for the Tualatin community to focus on each of the following in the coming two years.	Overall economic health	Essential	44% N=68
			Very important	30% N=47
			Somewhat important	23% N=36
			Not at all important	3% N=5
		What impact, if any, do you think the economy will have on your family income in the next 6 months? Do you	Very positive	4% N=7
		think the impact will be:	Somewhat positive	21% N=32
			Neutral	<b>35%</b> N=55
			Somewhat negative	27% N=43

Economy		What impact, if any, do you think the		
Leonomy		economy will have on your family income in the next 6 months? Do you think the impact will be:	Very negative	12% N=19
Mobility	Please rate each of the following characteristics	Overall quality of the transportation system	Excellent	16% N=24
	as they relate to Tualatin as a whole.		Good	45% N=71
			Fair	22% N=34
			Poor	17% N=27
	Please also rate each of the following in the	Traffic flow on major streets	Excellent	0% N=
Tualatin		<b>e</b>	Good	33% N=50
			Fair	29% N=44
			Poor	38% N=56
		Ease of public parking	Excellent	15% N=21
			Good	57% N=81
			Fair	18% N=25
			Poor	11% N=16
		Ease of travel by car	Excellent	22% N=33
			Good	32% N=49
			Fair	26% N=40
			Poor	21% N=32
		Ease of travel by public transportation	Excellent	14% N=16

Mobility	Please also rate	Ease of travel by public transportation		
	each of the following in the Tualatin		Good	21% N=24
	community.		Fair	<b>42</b> % N=48
			Poor	22% N=25
		Ease of travel by bicycle	Excellent	12% N=13
			Good	37% N=40
			Fair	41% N=45
			Poor	10% N=11
		Ease of walking	Excellent	19% N=29
			Good	43% N=67
			Fair	29% N=45
			Poor	9% N=14
	Please indicate whether or not you have done	Used public transportation instead of driving	No	72% N=105
	each of the following in the last 12 months.		Yes	28% N=41
		Carpooled with other adults or children instead of driving alone	No	<b>50%</b> N=71
			Yes	<b>50%</b> N=71
		Walked or biked instead of driving	No	25% N=37
			Yes	75% N=110
	Please rate the quality of each of the following services in	Traffic enforcement	Excellent	27% N=35
	Tualatin.	100		

Mobility	Please rate the quality of each of the following services in	Traffic enforcement	Good	43% N=55
	Tualatin.		Fair	22% N=28
			Poor	9% N=11
		Traffic signal timing	Excellent	9% N=13
			Good	39% N=55
			Fair	27% N=38
			Poor	<b>25</b> % N=35
		Street repair	Excellent	16% N=23
			Good	54% N=79
			Fair	25% N=37
			Poor	4% N=6
		Street cleaning	Excellent	21% N=30
			Good	56% N=77
			Fair	19% N=27
			Poor	4% N=5
		Street lighting	Excellent	27% N=39
			Good	47% N=68
			Fair	22% N=32

Mobility	Please rate the quality of each of the following services in Tualatin.	Street lighting	Poor	4% N=6
		Snow removal	Excellent	26% N=30
			Good	35% N=41
			Fair	18% N=21
			Poor	21% N=24
		Sidewalk maintenance	Excellent	21% N=30
			Good	51% N=73
			Fair	18% N=25
			Poor	10% N=15
		Bus or transit services	Excellent	17% N=16
			Good	<b>42</b> % N=39
			Fair	18% N=17
			Poor	23% N=21
	Please rate how important, if at all, you think it is for the Tualatin community to focus on each of the following in the coming two years.	Overall quality of the transportation system	Essential	<b>40</b> % N=60
			Very important	37% N=56
			Somewhat important	<b>20</b> % N=30
			Not at all important	3% N=5
Community Design	Please rate each of the following aspects of quality of life in Tualatin.	Your neighborhood as a place to live	Excellent	44% N=71
3		102		

Community Design	of the following aspects of quality of life in	Your neighborhood as a place to live	Good	36 N=5	
	Tualatin.		Fair	14 N=2	
			Poor	7 N=	% 11
	Please rate each of the following characteristics as they relate to Tualatin as a whole.	Overall design or layout of residential and commercial areas	Excellent	18 N=2	
			Good	28 N=4	
			Fair	43 N=6	
			Poor	10 N=	
	Please also rate each of the following in the Tualatin community.	Well-planned residential growth	Excellent	6 N=	% =7
			Good	30 N=3	
			Fair	36 N=4	
			Poor	29 N=3	
		Well-planned commercial growth	Excellent	5 N=	% =7
		Well-designed neighborhoods	Good	27 N=3	
			Fair	43 N=5	
			Poor	25 N=3	
			Excellent	16 N=2	
			Good	41 N=6	
			Fair	36 N=	

Community Design

Please also rate each of the following in the Tualatin community.

Well-designed neighborhoods		
	Poor	7% N=11
Preservation of the historical or cultural character of the community	I Excellent	25% N=37
	Good	<b>40%</b> N=58
	Fair	22% N=32
	Poor	13% N=19
Public places where people want to spend time	Excellent	24% N=38
	Good	<b>41%</b> N=65
	Fair	19% N=30
	Poor	17% N=27
Variety of housing options	Excellent	12% N=19
	Good	33% N=50
	Fair	27% N=42
	Poor	27% N=42
Availability of affordable quality housing	Excellent	10% N=14
	Good	15% N=22
	Fair	<b>36%</b> N=53
	Poor	39% N=58
Overall quality of new development	Excellent	11% N=14

Community Design	each of the following in the	Overall quality of new development	Good	<b>36%</b> l=43
	Tualatin community.		Fair	<b>30%</b> l=36
			Poor	<b>22%</b> l=27
		Overall appearance	Excellent	1 <b>6%</b> l=25
			Good	<b>15%</b> l=70
			Fair	<b>33%</b> l=52
			Poor	<b>6%</b> N=9
	Please rate the quality of each of the following services in Tualatin.	Land use, planning and zoning	Excellent	<b>10%</b> l=12
			Good	<b>28%</b> l=32
			Fair	<b>36%</b> l=41
			Poor	<b>26%</b> l=30
		Code enforcement	Excellent	<b>20%</b> l=16
			Good	<b>32%</b> l=26
			Fair	<b>19%</b> l=16
			Poor	<b>29%</b> l=24
	Please rate how important, if at	Overall design or layout of residential and commercial areas	Essential	<b>35%</b> l=52

all, you think it is for the Tualatin community to focus on each of the following in the coming two years.

Very important

Somewhat important

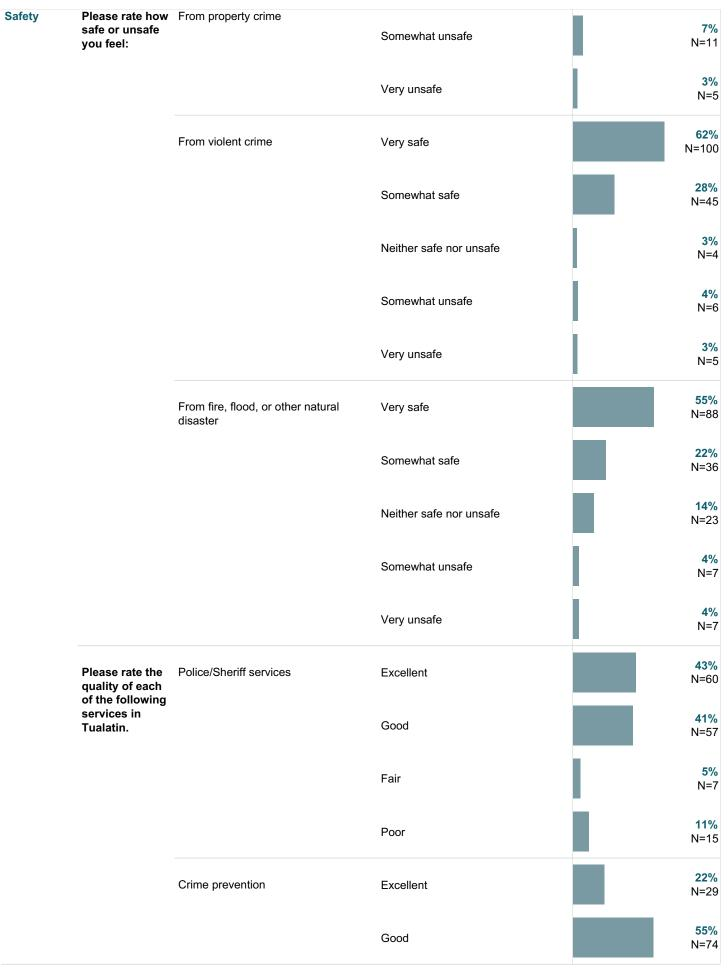
43% N=64

18% N=27

Community Design		Overall design or layout of residential and commercial areas	Not at all important	5% N=7
Utilities	Please rate each of the following characteristics as they relate to Tualatin as a whole.	Overall quality of the utility infrastructure	Excellent	31% N=47
			Good	43% N=64
			Fair	23% N=34
			Poor	3% N=5
	Please rate the quality of each of the following	Affordable high-speed internet access	Excellent	34% N=45
	services in Tualatin.		Good	37% N=49
			Fair	17% N=23
			Poor	12% N=16
		Garbage collection	Excellent	34% N=48
			Good	53% N=75
			Fair	6% N=8
			Poor	7% N=10
		Drinking water	Excellent	51% N=76
			Good	39% N=58
			Fair	7% N=10
			Poor	3% N=5
		Sewer services	Excellent	39% N=45

Utilities	Please rate the quality of each of the following services in Tualatin.	Sewer services	Good	<b>48%</b> N=55
			Fair	<b>9%</b> N=11
			Poor	<b>4%</b> N=5
		Storm water management	Excellent	<b>31%</b> N=36
			Good	<b>48%</b> N=57
			Fair	<b>11%</b> N=13
			Poor	<b>10%</b> N=12
		Power (electric and/or gas) utility	Excellent	<b>37%</b> N=54
			Good	<b>37%</b> N=55
			Fair	<b>19%</b> N=28
			Poor	<b>8%</b> N=11
		Utility billing	Excellent	<b>32%</b> N=34
			Good	<b>39%</b> N=41
			Fair	<b>21%</b> N=23
			Poor	<b>8%</b> N=9
	important, if at	, you think it is r the Tualatin mmunity to cus on each of	Essential	<b>45%</b> N=68
	for the Tualatin community to focus on each of		Very important	<b>29%</b> N=44
	the following in the coming two years.		Somewhat important	<b>23%</b> N=34

Utilities		Overall quality of the utility infrastructure	Not at all important	3% N=5
Safety	Please rate each of the following characteristics	Overall feeling of safety	Excellent	31% N=50
	as they relate to Tualatin as a whole.		Good	51% N=82
			Fair	10% N=17
			Poor	7% N=12
	Please rate how safe or unsafe you feel:	In your neighborhood during the day	Very safe	82% N=133
	•		Somewhat safe	14% N=22
			Neither safe nor unsafe	0% N=
			Somewhat unsafe	0% N=
			Very unsafe	4% N=6
		In Tualatin's downtown/commercial area during the day	Very safe	69% N=111
			Somewhat safe	<b>24</b> % N=39
			Neither safe nor unsafe	2% N=4
			Somewhat unsafe	1% N=2
		From property crime	Very unsafe	3% N=6
			Very safe	<b>42</b> % N=65
			Somewhat safe	38% N=59
			Neither safe nor unsafe	10% N=15



Safatu	Please rate the	Crime prevention		
Safety	quality of each of the following services in	Crime prevention	Fair	15% N=21
	Tualatin.		Poor	8% N=11
		Animal control	Excellent	22% N=18
			Good	42% N=34
			Fair	26% N=21
			Poor	9% N=7
		Ambulance or emergency medical services	Excellent	31% N=32
			Good	48% N=48
			Fair	15% N=15
			Poor	5% N=5
		Fire services	Excellent	44% N=45
			Good	44% N=44
			Fair	7% N=7
			Poor	5% N=5
		Fire prevention and education	Excellent	26% N=26
			Good	52% N=52
			Fair	15% N=15
			Poor	7% N=7

Safety	Please rate the quality of each of the following services in	Emergency preparedness	Excellent	33% N=39
Tualatin.		Good	39% N=46	
			Fair	17% N=21
			Poor	11% N=13
	Please rate how important, if at all, you think it is	Overall feeling of safety	Essential	<b>46%</b> N=69
	for the Tualatin community to focus on each of		Very important	41% N=63
	the following in the coming two years.		Somewhat important	6% N=10
			Not at all important	7% N=10
Natural environment	Please rate each of the following characteristics	Overall quality of natural environment	Excellent	<b>40%</b> N=64
	as they relate to Tualatin as a whole.		Good	46% N=73
			Fair	8% N=12
			Poor	7% N=11
	Please also rate each of the following in the	Cleanliness	Excellent	38% N=61
	Tualatin community.		Good	43% N=69
			Fair	15% N=24
			Poor	3% N=6
		Water resources	Excellent	35% N=57
			Good	38% N=61

Natural environment	Please also rate Water resources  nt each of the following in the Tualatin  Fair	Fair	19% N=30	
	community.		Poor	8% N=12
		Air quality	Excellent	37% N=54
			Good	51% N=75
			Fair	8% N=12
			Poor	4% N=6
	Please rate the quality of each	Preservation of natural areas	Excellent	28% N=38
	of the following services in Tualatin.  Good  Fair  Poor  Tualatin open space Excellent  Good  Fair  Poor	Good	37% N=50	
			Fair	20% N=28
			Poor	15% N=20
		Tualatin open space	Excellent	<b>26</b> % N=38
			Good	38% N=55
			Fair	25% N=36
			Poor	10% N=14
		Recycling	Excellent	27% N=38
			Good	<b>48%</b> N=69
			Fair	16% N=23
			Poor	8% N=12

Natural environment	Natural Please rate the quality of each of the following services in Tualatin.	Yard waste pick-up	Excellent	<b>42</b> % N=40
			Good	35% N=33
			Fair	17% N=16
			Poor	6% N=6
	Please rate how important, if at all, you think it is	Overall quality of natural environment	Essential	35% N=52
	for the Tualatin community to focus on each of		Very important	<b>50%</b> N=75
	the following in the coming two years.		Somewhat important	11% N=17
			Not at all important	4% N=6
Parks and Recreation	Please rate each of the following characteristics	Overall quality of parks and recreation opportunities	Excellent	<b>43</b> % N=69
	cnaracteristics as they relate to Tualatin as a whole.	ate to	Good	<b>47</b> % N=75
			Fair	2% N=3
			Poor	9% N=14
	each of the		Excellent	31% N=50
	following in the Tualatin community.		Good	48% N=77
			Fair	15% N=24
			Poor	6% N=9
		Fitness opportunities	Excellent	22% N=35
			Good	49% N=78

Parks and Please also rate Fitness opportunities 20% each of the Recreation Fair N=32 following in the Tualatin community. 8% Poor N=12 22% Recreational opportunities Excellent N=35 47% Good N=72 21% Fair N=32 10% Poor N=16 39% Please rate the City parks Excellent N=55 quality of each of the following services in 49% Good Tualatin. N=68 3% Fair N=4 9% Poor N=13 21% Recreation programs or classes Excellent N=25 47% Good N=55 8% Fair N=9 24% Poor N=29 14% Recreation centers or facilities Excellent N=18 48% Good N=62 17% Fair N=22 21% Poor N=27

Parks and Recreation	Please rate how important, if at all, you think it is	Overall quality of parks and recreation opportunities	Essential	<b>45%</b> N=68
	for the Tualatin community to focus on each of the following in		Very important	<b>36</b> % N=54
	the coming two years.		Somewhat important	10% N=16
			Not at all important	9% N=13
Health and wellness	Please rate each of the following characteristics	Overall health and wellness opportunities	Excellent	22% N=33
	as they relate to Tualatin as a whole.		Good	52% N=77
			Fair	18% N=27
			Poor	8% N=12
	Please also rate each of the following in the	Availability of affordable quality food	Excellent	15% N=23
	Tualatin community.		Good	36% N=55
			Fair	34% N=53
			Poor	15% N=23
		Availability of affordable quality health care	Excellent	8% N=13
			Good	47% N=71
			Fair	31% N=46
			Poor	13% N=20
		Availability of preventive health services	Excellent	9% N=12
			Good	<b>43</b> % N=55

Health and wellness	each of the following in the Tualatin	Availability of preventive health services	Fair	<b>28</b> % N=37
	community.		Poor	<b>20</b> % N=25
		Availability of affordable quality mental health care	Excellent	14% N=10
			Good	16% N=12
			Fair	32% N=24
			Poor	38% N=28
	Please rate the quality of each of the following	Health services	Excellent	12% N=13
	services in Tualatin.		Good	<b>50%</b> N=57
			Fair	<b>26%</b> N=30
			Poor	13% N=15
	important, if at all, you think it is for the Tualatin community to focus on each of		Essential	17% N=25
			Very important	36% N=54
	the following in the coming two years.		Somewhat important	32% N=48
			Not at all important	14% N=21
		Please rate your overall health.	Excellent	38% N=59
			Very good	30% N=47
			Good	<b>28</b> % N=43
			Fair	4% N=6

Education, Arts and Culture		Overall opportunities for education, culture, and the arts	Excellent	11% N=17
Outtaile	as they relate to Tualatin as a whole.		Good	42% N=65
			Fair	24% N=37
			Poor	23% N=36
	Please also rate each of the following in the	Opportunities to attend cultural/arts/music activities	Excellent	16% N=24
Tualatin community.	Tualatin		Good	39% N=60
		Fair	Fair	27% N=41
			Poor	18% N=28
		Community support for the arts	Excellent	<b>26%</b> N=36
			Good	<b>26</b> % N=36
			Fair	28% N=39
			Poor	19% N=26
		Availability of affordable quality childcare/preschool	Excellent	24% N=14
			Good	29% N=17
			Fair	19% N=11
			Poor	29% N=17
		K-12 education	Excellent	17% N=17
			Good	55% N=56

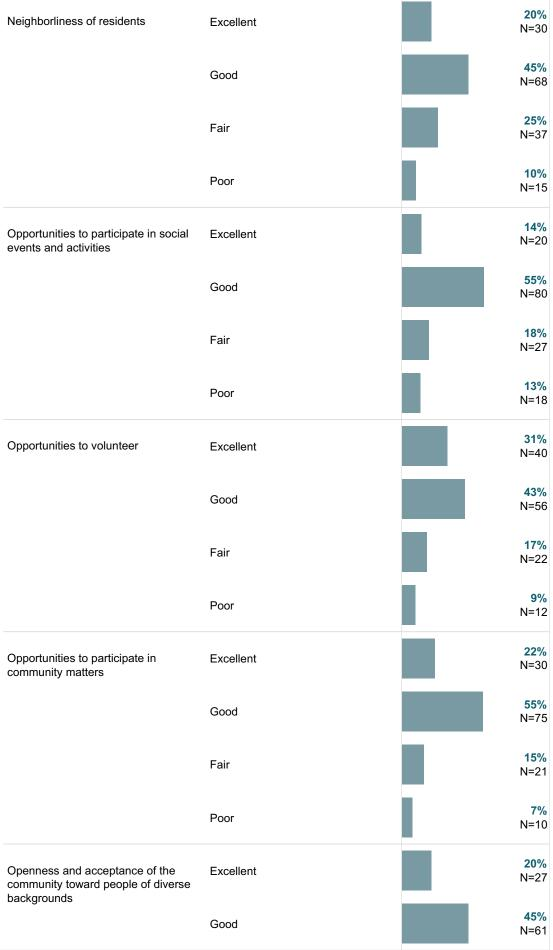
Education, Arts and Culture Please also rate K-12 education 3% each of the Fair following in the N=4 **Tualatin** community. 25% Poor N=26 10% Adult educational opportunities Excellent N=10 39% Good N=38 19% Fair N=18 32% Poor N=31 25% Opportunities to attend special events Excellent N=36 and festivals 40% Good N=58 26% Fair N=38 9% Poor N=14 58% Please rate the Public library services Excellent N=82 quality of each of the following services in 31% Good Tualatin. N=43 2% Fair N=2 9% Poor N=13 25% Please rate how Overall opportunities for education, Essential N=37 important, if at culture, and the arts all, you think it is for the Tualatin 38% Very important community to N=57 focus on each of the following in the coming two 29% Somewhat important years. N=43 8% Not at all important N=12

Inclusivity and Engagement	of the following	Tualatin as a place to raise children	Excellent	47% N=61
Liigagement	quality of life in Tualatin.		Good	38% N=49
			Fair	8% N=10
			Poor	6% N=8
		Tualatin as a place to retire	Excellent	34% N=44
			Good	32% N=42
			Fair	17% N=22
			Poor	17% N=23
		Sense of community	Excellent	19% N=31
			Good	36% N=58
			Fair	39% N=62
			Poor	6% N=9
		Residents' connection and engagement with their community	Excellent	12% N=17
as they relate to Tualatin as a whole.		Good	44% N=66	
			Fair	25% N=37
			Poor	19% N=29
	Please rate the job you feel the Tualatin	Making all residents feel welcome	Excellent	31% N=44
	community does at each of the following.		Good	43% N=60

Inclusivity Please rate the Making all residents feel welcome 19% job you feel the and Fair **Engagement Tualatin** N=27 community does at each of the 7% following. Poor N=9 19% Attracting people from diverse Excellent N=26 backgrounds 42% Good N=59 34% Fair N=47 6% Poor N=8 27% Valuing/respecting residents from Excellent N=38 diverse backgrounds 48% Good N=66 21% Fair N=29 5% Poor N=7 27% Taking care of vulnerable residents Excellent N=35 39% Good N=52 24% Fair N=32 11% Poor N=14 17% Please also rate Sense of civic/community pride Excellent N=25 each of the following in the Tualatin 37% Good community. N=55 31% Fair N=46 14% Poor N=21

Inclusivity and Engageme

Inclusivity Please also rate each of the Engagement following in the Tualatin community.



Inclusivity and Engagement	Please also rate each of the following in the Tualatin	Openness and acceptance of the community toward people of diverse backgrounds	Fair	22% N=29
	community.		Poor	13% N=17
	Please rate how important, if at all, you think it is	Residents' connection and engagement with their community	Essential	19% N=28
for the Tualatin community to	for the Tualatin community to focus on each of		Very important	42% N=64
		Somewhat important	29% N=45	
			Not at all important	9% N=14
Participation	Please indicate whether or not you have done	Contacted the City of Tualatin for help or information	No	47% N=73
e fe	each of the following in the last 12 months.		Yes	53% N=81
		Contacted Tualatin elected officials to express your opinion	No	67% N=104
			Yes	33% N=50
		Attended a local public meeting	No	66% N=102
		Watched a local public meeting  Volunteered your time to some group/activity	Yes	34% N=52
			No	73% N=113
			Yes	27% N=41
			No	53% N=81
			Yes	<b>47%</b> N=70
		Campaigned or advocated for a local issue, cause, or candidate	No	77% N=113
			Yes	23% N=33

Participation	Please indicate whether or not you have done each of the	Voted in your most recent local election	No	21% N=32
	following in the last 12 months.		Yes	79% N=119
	many times do	Access the internet from your home	Several times a day	78% N=119
	you:		Once a day	18% N=27
			A few times a week	0% N=1
			Every few weeks	0% N=
			Less often or never	3% N=5
		Access the internet from your cell phone	Several times a day	87% N=134
			Once a day	9% N=14
			A few times a week	0% N=1
			Every few weeks	0% N=
			Less often or never	3% N=5
		Visit social media sites	Several times a day	<b>59%</b> N=89
			Once a day	14% N=21
			A few times a week	11% N=17
			Every few weeks	4% N=6
			Less often or never	12% N=19
		Use or check email	Several times a day	74% N=115

			Several times a day	
Participation	In general, how many times do you:	Use or check email	Once a day	20% N=31
			A few times a week	3% N=5
			Less often or never	3% N=5
		Share your opinions online	Several times a day	11% N=17
			Once a day	12% N=19
			A few times a week	9% N=14
			Every few weeks	24% N=37
			Less often or never	<b>44</b> % N=69
		Shop online	Several times a day	10% N=16
			Once a day	7% N=11
			A few times a week	<b>36%</b> N=56
			Every few weeks	30% N=46
			Less often or never	16% N=26
Custom		In which area of Tualatin do you live? (Refer to map above.)	1 - East	25% N=40
			2 - Northwest	<b>40%</b> N=64
	Please indicate how much of a source, if at all,		3 - Southwest	35% N=56
	you consider each of the following to be for obtaining		None of these/I don't live in Tualatin	1% N=1
	information about the City of Tualatin government and	City website (www.tualatinoregon.gov)	Major source	62% N=95
	its activities, events, and services	124		

services.

Custom	Please indicate how much of a source, if at all, you consider	City website (www.tualatinoregon.gov)	Minor source	30% N=46
	each of the following to be for obtaining information		Not a source	8% N=13
	about the City of Tualatin	Local media outlets (Tualatin Times, Tualatin Life, local television stations)	Major source	<b>52%</b> N=80
	events, and services.		Minor source	<b>26%</b> N=40
			Not a source	22% N=34
		City e-newsletter Tualatin Today	Major source	48% N=74
			Minor source	31% N=48
			Not a source	<b>21</b> % N=32
		Talking with City officials	Major source	21% N=32
			Minor source	38% N=58
			Not a source	<b>42</b> % N=64
		City Council or other public meetings	Major source	28% N=44
			Minor source	39% N=59
			Not a source	33% N=51
		City communications via social media (Facebook, Twitter, Nextdoor, etc.)	Major source	<b>45</b> % N=69
			Minor source	30% N=46
			Not a source	26% N=39
		Word-of-mouth	Major source	27% N=41

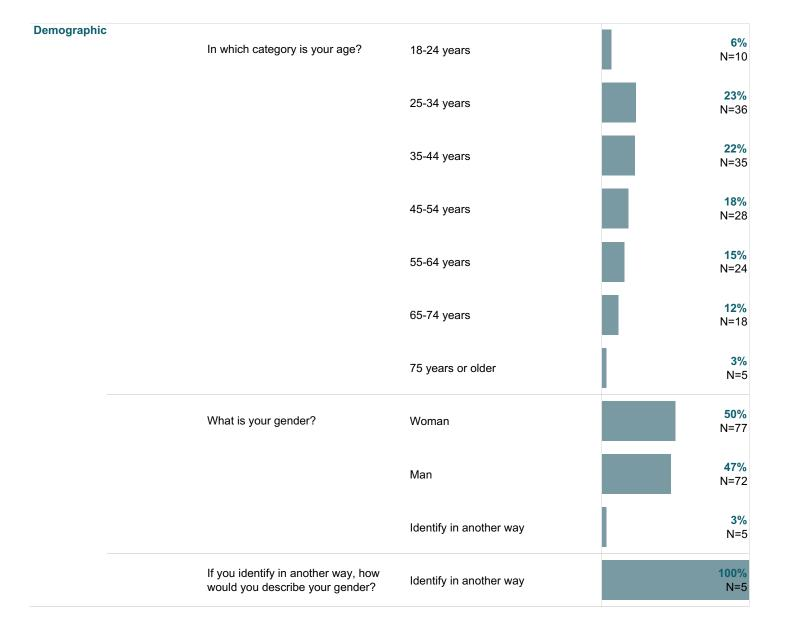
	Word-of-mouth	Minor source	52% N=80
		Not a source	21% N=33
Please indicate the extent to which you would	Allow a food cart or truck on temporary basis (less than 24 hours) in the	Strongly support	69% N=108
support or oppose the following	downown area	Somewhat support	20% N=31
changes to Tualatin's code regarding the operation of		Somewhat oppose	8% N=13
mobile food units (e.g., food carts or trucks)?		Strongly oppose	3% N=4
	Allow a food cart or truck on a permanent basis (more than 24 hours) in the downtown area	Strongly support	61% N=95
	iii ale downlowii area	Somewhat support	22% N=34
		Somewhat oppose	11% N=17
		Strongly oppose	6% N=10
	Allow a food cart "pod" (a group of multiple food carts or trucks) in the downtown area	Strongly support	72% N=112
	asimom area	Somewhat support	15% N=23
		Somewhat oppose	10% N=16
		Strongly oppose	3% N=5
	Allow a food cart "pod" (a group of multiple food carts or trucks) in the commercial/industrial areas outside of	Strongly support	<b>70%</b> N=108
	downtown	Somewhat support	19% N=30
		Somewhat oppose	5% N=8
		Strongly oppose	6% N=9

Custom

Custom			
	What is your race? (Mark one or more races to indicate what race you consider yourself to be.)	American Indian or Alaska Native	8% N=11
		Asian	8% N=12
		Black or African American	3% N=5
		Native Hawaiian or Other Pacific Islander	4% N=6
		White	87% N=127
		A race not listed	14% N=21
	How did you hear about this survey? (Select all that apply.)	The City's website	21% N=33
		The City's social media (Facebook, Twitter, Instagram, etc.)	22% N=35
		Received an email from the City	25% N=40
		In a City newsletter or utility bill	9% N=14
		Received a postcard or letter from the City	1% N=2
		Nextdoor	1% N=2
		In my Facebook feed	8% N=12
		Saw it on a video of a public meeting or at a meeting I attended	6% N=10
		Saw it on the City's cable channel	0% N=
		Saw it in a newspaper article or ad (hard copy or online)	0% N=
		Saw a flyer or poster about it	19% N=30
		Heard about it from a family member, friend or neighbor	7% N=11

Custom	Ho (Se		Heard about it from a business or social organization in my community	5% N=7
			Polco social media post	0% N=
			Other	7% N=12
Demographic		ow many years have you lived in alatin?	Less than 2 years	10% N=16
			2-5 years	<b>20</b> % N=31
			6-10 years	21% N=32
			11-20 years	21% N=34
			More than 20 years	28% N=44
	Wh live	hich best describes the building you e in?	Single-family detached home	<b>53%</b> N=83
			Townhouse or duplex (may share walls but no units above or below you)	13% N=21
			Condominium or apartment (have units above or below you)	34% N=53
	Do	you rent or own your home?	Rent	44% N=68
			Own	<b>56%</b> N=88
	ho	oout how much is your monthly using cost for the place you live cluding rent, mortgage payment,	Less than \$300	0% N=
	pro	operty tax, property insurance and meowners' association (HOA) fees)?	\$300 to \$599	3% N=5
			\$600 to \$999	3% N=4
			\$1,000 to \$1,499	21% N=33
			\$1,500 to \$2,499	35% N=55

About how much is your monthly housing cost for the place you live (including roth, mortgage payment, properly fax, properly f				
\$4,000 to \$6,999  \$7,000 to \$9,999  \$7,000 to \$9,999  \$10,000 or more  \$10,000 or \$149,999  \$10,000 to \$149,999  \$10,000 to \$199,999  \$10,000 to \$199,990  \$10,000 to	Demographic	housing cost for the place you live (including rent, mortgage payment, property tax, property insurance and		
\$10,000 or more		homeowners' association (HOA) fees		
Do any children 17 or under live in your household?			\$7,000 to \$9,999	
N=96			\$10,000 or more	
Are you or any other members of your household aged 65 or older?  Yes  26% N=40  How much do you anticipate your household's total income before taxes will be for the current year? (Please include in your total income money from all sources for all persons living in \$25,000 to \$49,999  your household.)  \$50,000 to \$74,999  \$13% N=20  \$100,000 to \$149,999  \$13% N=37  \$150,000 to \$199,999  \$13% N=30  \$200,000 to \$199,999  13% N=30  Are you of Hispanic, Latino/a/x, or Spanish origin?  No, not of Hispanic, Latino/a/x, or Spanish origin  Yes, I consider myself to be of			No	
N=116			Yes	
How much do you anticipate your household's total income before taxes will be for the current year? (Please include in your total income money from all sources for all persons living in \$25,000 to \$49,999			r No	
N=7			Yes	
include in your total income money from all sources for all persons living in \$25,000 to \$49,999 your household.)  \$50,000 to \$74,999		household's total income before taxes	Less than \$25,000	
\$50,000 to \$74,999  \$75,000 to \$99,999  \$13% N=20  \$100,000 to \$149,999  \$150,000 to \$199,999  \$20% N=30  \$200,000 to \$299,999  \$300,000 or more  \$300,000 or more  Are you of Hispanic, Latino/a/x, or Spanish origin?  No, not of Hispanic, Latino/a/x, or Spanish origin  No, not of Hispanic, Latino/a/x, or Spanish origin  Yes, I consider myself to be of  19%		include in your total income money from all sources for all persons living	in \$25,000 to \$49,999	
\$100,000 to \$149,999  \$150,000 to \$149,999  \$150,000 to \$199,999  \$20% N=30  \$200,000 to \$299,999  \$300,000 or more  \$300,000 or more  Are you of Hispanic, Latino/a/x, or Spanish origin?  No, not of Hispanic, Latino/a/x, or Spanish origin  No, not of Hispanic, Latino/a/x, or Spanish origin  Yes, I consider myself to be of			\$50,000 to \$74,999	
\$150,000 to \$149,999  \$150,000 to \$199,999  \$20% N=30  \$200,000 to \$299,999  \$300,000 or more  \$300,000 or more  Are you of Hispanic, Latino/a/x, or Spanish origin  No, not of Hispanic, Latino/a/x, or Spanish origin  Yes, I consider myself to be of			\$75,000 to \$99,999	
\$150,000 to \$199,999  \$200,000 to \$299,999  \$300,000 or more  \$300,000 or more  Are you of Hispanic, Latino/a/x, or Spanish origin?  No, not of Hispanic, Latino/a/x, or Spanish origin  Yes, I consider myself to be of			\$100,000 to \$149,999	
\$200,000 to \$299,999  N=21  \$300,000 or more  \$300,000 or more  No, not of Hispanic, Latino/a/x, or Spanish origin?  No, not of Hispanic, Latino/a/x, or Spanish origin  Yes, I consider myself to be of			\$150,000 to \$199,999	
Are you of Hispanic, Latino/a/x, or Spanish origin?  No, not of Hispanic, Latino/a/x, or Spanish origin  19%			\$200,000 to \$299,999	
Spanish origin?  Spanish origin  Yes, I consider myself to be of			\$300,000 or more	
		Are you of Hispanic, Latino/a/x, or Spanish origin?		



Please complete this survey if you are the adult (age 18 or older) in the household who most recently had a birthday (the year of birth does not matter). Your responses are confidential and no identifying information will be shared.

1.	Please rate each of the following aspects of quality of life in Tualatin.	
1.	icase rate each of the following aspects of quality of the in-rualating	

	<u>Excellent</u>	<u>Good</u>	<u>Fair</u>	<u>Poor</u>	<u>Don't know</u>
Tualatin as a place to live		2	3	4	5
Your neighborhood as a place to live	1	2	3	4	5
Tualatin as a place to raise children	1	2	3	4	5
Tualatin as a place to work	1	2	3	4	5
Tualatin as a place to visit	1	2	3	4	5
Tualatin as a place to retire	1	2	3	4	5
The overall quality of life in Tualatin	1	2	3	4	5
Sense of community		2	3	4	5

#### 2. Please rate each of the following characteristics as they relate to Tualatin as a whole.

	<u>Excellent</u>	<u>Good</u>	<u>Fair</u>	<u>Poor</u>	<u>Don't know</u>
Overall economic health of Tualatin	1	2	3	4	5
Overall quality of the transportation system (auto, bicycle, foot, bus)					
in Tualatin	1	2	3	4	5
Overall design or layout of Tualatin's residential and commercial					
areas (e.g., homes, buildings, streets, parks, etc.)	1	2	3	4	5
Overall quality of the utility infrastructure in Tualatin					
(water, sewer, storm water, electric/gas, broadband)	1	2	3	4	5
Overall feeling of safety in Tualatin	1	2	3	4	5
Overall quality of natural environment in Tualatin	1	2	3	4	5
Overall quality of parks and recreation opportunities	1	2	3	4	5
Overall health and wellness opportunities in Tualatin	1	2	3	4	5
Overall opportunities for education, culture, and the arts	1	2	3	4	5
Residents' connection and engagement with their community	1	2	3	4	5

#### 3. Please indicate how likely or unlikely you are to do each of the following.

	Very likely	Somewhat likely	Somewhat unlikely	Very unlikely	Don't know	
Recommend living in Tualatin to someone who asks		2	3	4	5	
Remain in Tualatin for the next five years	1	2.	3	4	5	

#### 4. Please rate how safe or unsafe you feel:

· ·	Very <u>safe</u>	Somewhat <u>safe</u>	Neither safe nor unsafe	Somewhat unsafe	Very <u>unsafe</u>	Don't <u>know</u>
In your neighborhood during the day	1	2	3	4	5	6
In Tualatin's downtown/commercial area						
during the day	1	2	3	4	5	6
From property crime		2	3	4	5	6
From violent crime	1	2	3	4	5	6
From fire, flood, or other natural disaster	1	2	3	4	5	6

#### 5. Please rate the job you feel the Tualatin community does at each of the following.

	Excellent	<u>6000</u>	<u>raii</u>	P001	Don t know
Making all residents feel welcome	1	2	3	4	5
Attracting people from diverse backgrounds	1	2	3	4	5
Valuing/respecting residents from diverse backgrounds	1	2	3	4	5
Taking care of vulnerable residents (elderly, disabled, homeless, etc.).	1	2	3	4	5

#### 6. Please rate each of the following in the Tualatin community.

<u>Excel</u>	<u>lent</u> <u>Goo</u>	<u>d Fair</u>	<u>Poor</u>	<u>Don't know</u>
Overall quality of business and service establishments in Tualatin 1	2	3	4	5
Variety of business and service establishments in Tualatin 1	2	3	4	5
Vibrancy of downtown/commercial area1	2	3	4	5
Employment opportunities	2	3	4	5
Shopping opportunities1		3	4	5
Cost of living in Tualatin	2	3	4	5
Overall image or reputation of Tualatin1	2	3	4	5 ;



#### Please also rate each of the following in the Tualatin community. Excellent Good Poor Don't know Fair Ease of public parking......1 Well-planned residential growth......1 Well-planned commercial growth......1 Well-designed neighborhoods ...... 1 Availability of affordable quality housing.......1 Overall appearance of Tualatin......1 Cleanliness of Tualatin......1 Air quality......1 Availability of paths and walking trails......1 Fitness opportunities (including exercise classes and paths or trails, etc.) ... 1 Availability of affordable quality food ......1 Community support for the arts......1 Availability of affordable quality childcare/preschool......1 Adult educational opportunities ......1 Sense of civic/community pride......1 Opportunities to participate in social events and activities ...... 1 Opportunities to attend special events and festivals...... 1 Opportunities to participate in community matters ...... 1 Openness and acceptance of the community toward people of diverse backgrounds......1 Please indicate whether or not you have done each of the following in the last 12 months. No Yes Contacted the City of Tualatin (in-person, phone, email, or web) for help or information ......1 Contacted Tualatin elected officials (in-person, phone, email, or web) to express your opinion......1 Attended a local public meeting (of local elected officials like City Council or County Commissioners, advisory Volunteered your time to some group/activity in Tualatin ......1 Campaigned or advocated for a local issue, cause, or candidate......1 Voted in your most recent local election .......1 Used bus, rail, subway, or other public transportation instead of driving......1 Carpooled with other adults or children instead of driving alone......1

Walked or biked instead of driving.....1

### 9. Please rate the quality of each of the following services in Tualatin.

. ,	<b>Excellent</b>	Good	<u>Fair</u>	<u>Poor</u>	Don't know
Public information services	1	2	3	4	5
Economic development	1	2	3	4	5
Traffic enforcement	1	2	3	4	5
Traffic signal timing	1	2	3	4	5
Street repair	1	2	3	4	5
Street cleaning	1	2	3	4	5
Street lighting	1	2	3	4	5
Snow removal	1	2	3	4	5
Sidewalk maintenance	1	2	3	4	5
Bus or transit services	1	2	3	4	5
Land use, planning, and zoning	1	2	3	4	5
Code enforcement (weeds, abandoned buildings, etc.)	1	2	3	4	5
Affordable high-speed internet access	1	2	3	4	5
Garbage collection		2	3	4	5
Drinking water	1	2	3	4	5
Sewer services	1	2	3	4	5
Storm water management (storm drainage, dams, levees, etc.)	1	2	3	4	5
Power (electric and/or gas) utility	1	2	3	4	5
Utility billing	1	2	3	4	5
Police services		2	3	4	5
Crime prevention	1	2	3	4	5
Animal control	1	2	3	4	5
Ambulance or emergency medical services	1	2	3	4	5
Fire services	1	2	3	4	5
Fire prevention and education	1	2	3	4	5
Emergency preparedness (services that prepare the community					
for natural disasters or other emergency situations)		2	3	4	5
Preservation of natural areas (open space, farmlands, and greenbe	lts) 1	2	3	4	5
Tualatin open space	1	2	3	4	5
Recycling	1	2	3	4	5
Yard waste pick-up	1	2	3	4	5
City parks	1	2	3	4	5
Recreation programs or classes	1	2	3	4	5
Recreation centers or facilities	1	2	3	4	5 -
Health services	1	2	3	4	5
Public library services	1	2	3	4	5
Overall customer service by Tualatin employees					
(police, receptionists, planners, etc.)	1	2	3	4	5

### 10. Please rate the following categories of Tualatin government performance.

<u>Excellent</u>	<u>Good</u>	<u>Fair</u>	<u>Poor</u>	Don't know
The value of services for the taxes paid to Tualatin1	2	3	4	5
The overall direction that Tualatin is taking1	2	3	4	5
The job Tualatin government does at welcoming resident involvement 1	2	3	4	5
Overall confidence in Tualatin government1	2	3	4	5
Generally acting in the best interest of the community	2	3	4	5
Being honest1	2	3	4	5
Being open and transparent to the public1	2	3	4	5
Informing residents about issues facing the community1	2	3	4	5
Treating all residents fairly1	2	3	4	5
Treating residents with respect1	2	3	4	5

### 11. Overall, how would you rate the quality of the services provided by each of the following?

	<u>Excellent</u>	<u>Good</u>	<u>Fair</u>	<u>Poor</u>	<u>Don't know</u>
The City of Tualatin	1	2	3	4	5
The Federal Government	1	2	3	4	5



# 12. Please rate how important, if at all, you think it is for the Tualatin community to focus on each of the following in the coming two years.

	Essential	Very important	Somewhat important	Not at all important
Overall economic health of Tualatin	1	2	3	4
Overall quality of the transportation system (auto, bicycle, foot, bus)				
in Tualatin	1	2	3	4
Overall design or layout of Tualatin's residential and commercial				
areas (e.g., homes, buildings, streets, parks, etc.)	1	2	3	4
Overall quality of the utility infrastructure in Tualatin				
(water, sewer, storm water, electric/gas, broadband)	1	2	3	4
Overall feeling of safety in Tualatin	1	2	3	4
Overall quality of natural environment in Tualatin	1	2	3	4
Overall quality of parks and recreation opportunities	1	2	3	4
Overall health and wellness opportunities in Tualatin	1	2	3	4
Overall opportunities for education, culture, and the arts	1	2	3	4
Residents' connection and engagement with their community	1	2	3	4

# 13. Please indicate how much of a source, if at all, you consider each of the following to be for obtaining information about the City of Tualatin government and its activities, events, and services.

	Major	Minor	Not a	
	source	source	<u>source</u>	
City website (www.tualatinoregon.gov)	1	2	3	
Local media outlets (Tualatin Times, Tualatin Life, local television stations)		2	3	
City e-newsletter Tualatin Today	1	2	3	
Talking with City officials	1	2	3	
City Council or other public meetings	1	2	3	
City communications via social media (Facebook, Twitter, Nextdoor, etc.)	1	2	3	
Word-of-mouth	1	2	3	

# 14. Please indicate the extent to which you would support or oppose the following changes to Tualatin's code regarding the operation of mobile food units (e.g., food carts or trucks)?

	Strongly	Somewhat	Somewhat	Strongly	Don't	
	<u>support</u>	<u>support</u>	<u>oppose</u>	<u>oppose</u>	<u>know</u>	
Allow a food cart or truck on temporary basis (less than 24						
hours) in the downtown area	1	2	3	4	5	
Allow a food cart or truck on a permanent basis (more than 24	4					
hours) in the downtown area	1	2	3	4	5	
Allow a food cart "pod" (a group of multiple food carts or						
trucks) in the downtown area	1	2	3	4	5	
Allow a food cart "pod" (a group of multiple food carts or truck	ks)					
in the commercial/industrial areas outside of downtown	1	2	3	4	5	

## The City of Tualatin 2023 Community Survey

Our last questions are about you and your household. Again, all of your responses to this survey are confidential and no identifying information will be shared. D1. In general, how many times do you: Several Once A few times Every Less often Don't times a day a day a week few weeks or never know Access the internet from your home using a computer, laptop, or tablet computer ......1 2 3 4 5 6 5 Access the internet from your cell phone.....1 2 3 4 6 Visit social media sites such as Facebook, 5 Twitter, Nextdoor, etc. ......1 2 3 4 6 2 3 4 5 Use or check email.....1 6 2 3 5 Share your opinions online.....1 4 6 5 3 Shop online ......1 D2. Please rate your overall health. • Excellent O Good O Fair O Poor O Very good D3. What impact, if any, do you think the economy will have on your family income in the next 6 months? Do you think the impact will be: **O** Very negative • Very positive • Somewhat positive O Neutral O Somewhat negative D4. How many years have you lived in the city? D10. How much do you anticipate your household's total income before taxes will be for the current year? (Please • Less than 2 years include in your total income money from all sources for all **O** 2-5 years persons living in your household.) **O** 6-10 years **>** \$100,000 to \$149,999 **O** Less than \$25,000 **O** 11-20 years **3** \$150,000 to \$199,999 **2** \$25,000 to \$49,999 O More than 20 years **3** \$50.000 to \$74.999 **2** \$200.000 to \$299.999 D5. Which best describes the building you live **>** \$75,000 to \$99,999 **3** \$300.000 or more D11. Are you of Hispanic, Latino/a/x, or Spanish origin? O Single-family detached home O Townhouse or duplex (may share walls but O No O Yes no units above or below you) D12. What is your race? (Mark one or more races to O Condominium or apartment (have units indicate what race you consider yourself to be.) above or below you) ☐ American Indian or Alaskan Native O Mobile home ☐ Asian O Other ☐ Black or African American D6. Do you rent or own your home? ☐ Native Hawaiian or Other Pacific Islander O Rent ☐ White O Own ☐ A race not listed D7. About how much is your monthly housing D13. In which category is your age? cost for the place you live (including rent, **O** 18-24 years **O** 55-64 years mortgage payment, property tax, property **O** 65-74 years **O** 25-34 years insurance, and homeowners' association **O** 35-44 years • 75 years or older (HOA) fees)? **Q** 45-54 years O Less than \$300 **2** \$2,500 to \$3,999 D14. What is your gender? **Q** \$300 to \$599 **Q** \$4.000 to \$6.999 **O** Woman **Q** \$600 to \$999 **>** \$7,000 to \$9,999 O Man **Q** \$1,000 to \$1,499 **3** \$10,000 or more O Identify in another way  $\rightarrow$  go to D14a **O** \$1,500 to \$2,499 D14a. If you identify in another way, how would you D8. Do any children 17 or under live in your describe your gender? household? O Agender/I don't identify with any gender O Yes O No O Genderqueer/gender fluid D9. Are you or any other members of your O Non-binary household aged 65 or older? O Transgender man O No O Yes O Transgender woman O Two-spirit O Identify in another way

Please return the completed survey in the postage-paid envelope to: **National Research Center, Inc., PO Box 549, Belle Mead, NJ 08502** 

The National Community Survey™ • © 2001-2023 National Research Center, Inc.

Thank you!